Fill Ups, of Definite Integrals and Applications

$$f(x) = \begin{vmatrix} \sec x & \cos x & \sec^2 x + \cot x \csc x \\ \cos^2 x & \cos^2 x & \csc^2 x \\ 1 & \cos^2 x & \cos^2 x \end{vmatrix}.$$
Q. 1.

Then $\int_{0}^{\pi/2} f(x) \, dx = \dots$

(1987 - 2 Marks)

Ans. $-\left(\frac{15\pi+32}{60}\right)2$. $2-\sqrt{2}$

$$f(x) = \begin{vmatrix} \sec x & \cos x & \sec^2 x + \cot x \csc x \\ \cos^2 x & \cos^2 x & \csc^2 x \\ 1 & \cos^2 x & \cos^2 x \end{vmatrix}$$

Operating $R_1 - \sec x \cdot R_3$,

$$= \begin{vmatrix} 0 & 0 & \sec^2 x + \cot x \csc x - \cos x \\ \cos^2 x & \cos^2 x & \csc^2 x \\ 1 & \cos^2 x & \cos^2 x \end{vmatrix}$$

Expanding along R₁, we get

$$= (\sec^2 x + \cot x \csc x - \cos x)(\cos^4 x - \cos^2 x)$$

= $\left(\frac{1}{\cos^2 x} + \frac{\cos x}{\sin^2 x} - \cos x\right)\cos^2 x(\cos^2 x - 1)$
= $-\sin^2 x - \cos^5 x$
 $\therefore \int_0^{\pi/2} f(x)dx = -\int_0^{\pi/2} (\sin^2 x + \cos^5 x)dx$

Using

$$\int_0^{\pi/2} \sin^n x \, dx = \int_0^{\pi/2} \cos^n x \, dx = \frac{(n-1)(n-3)\dots 2 \, or \, 1}{(n)(n-2)\dots 2}$$

Multiply the above by $\pi/2$ when n is even. We get

$$= -\left[\frac{1}{2} \cdot \frac{\pi}{2} + \frac{4}{5} \cdot \frac{2}{3}\right] = -\left[\frac{\pi}{4} + \frac{8}{15}\right] = -\left(\frac{15\pi + 32}{60}\right)$$

The integral $\int_{0}^{1.5} [x^2] dx$,
Q. 2. (1988 - 2 Marks)

Where [] denotes the greatest integer function, equals

Ans. 2 - $\sqrt{2}$

Solution.

$$\int_{0}^{1.5} [x^{2}] dx,$$

We have $0 < x < 1.5 \Rightarrow 0 < x^{2} < 2.25$
 $\therefore [x^{2}] = 0, 0 < x^{2} < 1 = 1, 1 \le x^{2} < 2 = 2, 2 \le x^{2} < (1.5)^{2}$
or $[x^{2}] = 0, 0 < x < 1 = 1, 1 \le x < \sqrt{2} = 2, \sqrt{2} \le x < 1.5$
 $\therefore I = \int_{0}^{1.5} [x^{2}] dx = \int_{0}^{1} 0 dx + \int_{1}^{\sqrt{2}} 1 dx + \int_{\sqrt{2}}^{1.5} 2 dx$
 $= 0 + [x]_{1}^{\sqrt{2}} + [2x]_{\sqrt{2}}^{1.5}$
 $= \sqrt{2} - 1 + 3 - 2\sqrt{2} = 2 - \sqrt{2}$
The value of $\int_{-2}^{2} |1 - x^{2}| dx$ is
Q. 3. (1989 - 2 Marks)

Ans. 4

Solution.

Let
$$I = \int_{-2}^{2} |1 - x^2| dx = 2 \int_{0}^{2} |1 - x^2| dx$$

$$\left[\because \int_{-a}^{a} f(x) dx = 2 \int_{0}^{a} f(x) dx \text{ if } f \text{ is an even function} \right]$$

$$= 2\int_{0}^{1} (1-x^{2}) dx + 2\int_{1}^{2} (x^{2}-1) dx$$
$$= 2\left[x - \frac{x^{3}}{3}\right]_{0}^{1} + 2\left[\frac{x^{3}}{3} - x\right]_{1}^{2} = \frac{4}{3} + \frac{8}{3} = \frac{12}{3} = 4$$

The value of
$$\int_{\pi/4}^{3\pi/4} \frac{\phi}{1+\sin\phi} d\phi$$
 is

(1993 - 2 Marks)

Ans. $\pi(\sqrt{2}-1)$

Solution.

We have,
$$I = \int_{\pi/4}^{3\pi/4} \frac{\phi}{1+\sin\phi} d\phi$$
 ...(1)

$$\Rightarrow I = \int_{\pi/4}^{3\pi/4} \frac{\pi-\phi}{1+\sin(\pi-\phi)} d\phi$$

$$\begin{bmatrix} \text{Using} \int_{a}^{b} f(x) dx = \int_{a}^{b} f(a+b-x) dx \\ \Rightarrow I = \int_{\pi/4}^{3\pi/4} \frac{\pi-\phi}{1+\sin\phi} d\phi$$
 ...(2)

$$2I = \int_{\pi/4}^{3\pi/4} \frac{\pi}{1+\sin\phi} d\phi$$

$$= \pi \int_{\pi/4}^{3\pi/4} \frac{1-\sin\phi}{1-\sin^{2}\phi} d\phi = \pi \int_{\pi/4}^{3\pi/4} \frac{1-\sin\phi}{\cos^{2}\phi} d\phi$$

$$= \pi \int_{\pi/4}^{3\pi/4} (\sec^{2}\phi - \sec\phi\tan\phi) d\phi$$

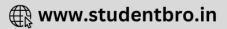
$$= \pi [\tan\phi - \sec\phi]_{\pi/4}^{3\pi/4}$$

$$= \pi [\tan 3\pi/4 - \sec 3\pi/4 - \tan \pi/4 + \sec \pi/4]$$

$$= 2\pi(\sqrt{2} - 1) \Rightarrow I = \pi(\sqrt{2} - 1)$$
The value of $\int_{2}^{3} \frac{\sqrt{x}}{\sqrt{5-x} + \sqrt{x}} dx$ is

(1994 - 2 Marks)





Ans. ½

Solution.

Let I =
$$\int_{2}^{3} \frac{\sqrt{x}}{\sqrt{5-x} + \sqrt{x}} dx$$
 ...(1)

$$I = \int_{2}^{3} \frac{\sqrt{5-x}}{\sqrt{x} + \sqrt{5} - x} dx$$
 ...(2)

$$\left[\operatorname{Using} \int_{a}^{b} f(x) dx = \int_{a}^{b} f(a+b-x) dx\right]$$

Adding (1) and (2), we get

$$2I = \int_{2}^{3} \frac{\sqrt{x} + \sqrt{5 - x}}{\sqrt{5 - x} + \sqrt{x}} dx$$

$$\Rightarrow I = \frac{1}{2} \int_{2}^{3} 1 dx = \frac{1}{2} (3 - 2) = \frac{1}{2}$$

$$x, af(x) + bf\left(\frac{1}{x}\right) = \frac{1}{x} - 5 \text{ where } a \neq b, \qquad \int_{1}^{2} f(x) dx = \dots$$

(1996 -

Q. 6. If for nonze 2 Marks)

Ans.
$$\frac{1}{a^2 - b^2} \left[a(\log 2 - 5) + \frac{7b}{2} \right]$$

Solution.
$$af(x) + bf\left(\frac{1}{x}\right) = \frac{1}{x} - 5 \qquad \dots (1)$$

Integrating both sides within the limits 1 to 2, we get

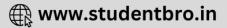
$$a\int_{1}^{2} f(x)dx + b\int_{1}^{2} f\left(\frac{1}{x}\right)dx = [\log x - 5x]_{1}^{2} = \log 2 - 5\dots(2)$$

Replacing $\frac{1}{x}$ in (1), we get $af\left(\frac{1}{x}\right) + bf(x) = x - 5$

Integrating both sides within the limits 1 to 2, we get

$$a\int_{1}^{2} f\left(\frac{1}{x}\right) dx + b\int_{1}^{2} f(x) dx = \left[\frac{x^{2}}{2} - 5x\right]_{1}^{2} = -\frac{7}{2} \dots (3)$$





Eliminate $\int_{1}^{2} f\left(\frac{1}{x}\right)^{2}$ between (2) and (3) by multiplying (2) by a and (3) by b and subtracting

$$\therefore \quad (a^2 - b^2) \int_1^2 f(x) dx = a(\log 2 - 5) + b \cdot \frac{7}{2}$$

$$\therefore \quad \int_1^2 f(x) dx = \frac{1}{(a^2 - b^2)} \left[a(\log 2 - 5) + \frac{7b}{2} \right]$$

Q. 7. For
$$n > 0$$
, $\int_0^{2\pi} \frac{x \sin^{2n} x}{\sin^{2n} x + \cos^{2n} x} dx = \dots$

(1996 - 1 Mark)

Ans. π^2

Solution.

Let
$$I = \int_{0}^{2\pi} \frac{x \sin^{2n} x}{\sin^{2n} x + \cos^{2n} x} dx$$

 $\Rightarrow I = \int_{0}^{2\pi} \frac{(2\pi - x) \sin^{2n} (\pi - x)}{\sin^{2n} (2\pi - x) + \cos^{2n} (2\pi - x)} dx$
 $\left[\text{Using} \int_{0}^{a} f(x) dx = \int_{0}^{a} f(a - x) dx \right]$

$$I = \int_{0}^{1} \frac{(2x - x)\sin^{2}x}{\sin^{2n}x + \cos^{2n}x} dx \dots (2)$$

Adding (1) and (2) we get

$$2I = \int_{0}^{2\pi} \frac{2\pi \sin^{2n} x}{\sin^{2n} x + \cos^{2n} x} dx$$


$$\Rightarrow I = \pi \int_{0}^{2\pi} \frac{\sin^{2n} x}{\sin^{2n} x + \cos^{2n} x} dx$$

$$\Rightarrow I = 2\pi \int_{0}^{\pi} \frac{\sin^{2n} x}{\sin^{2n} x + \cos^{2n} x} dx$$

$$\left[\text{Using} \int_{0}^{2a} f(x) dx = 2 \int_{0}^{a} (x) dx \text{ if } f(2a - x) = f(x) \right]$$

$$\Rightarrow I = 4\pi \int_{0}^{\pi/2} \frac{\sin^{2n} x}{\sin^{2n} x + \cos^{2n} x} dx \qquad \dots (3)$$

[Using above property again]



$$\Rightarrow I = 4\pi \int_0^{\pi/2} \frac{\cos^{2n} x}{\cos^{2n} x + \sin^{2n} x} dx \qquad \dots (4)$$
$$\left[\text{Using} \int_0^a f(x) dx = \int_0^a (a-x) dx \right]$$

Adding (3) and (4) we get

$$2I = 4\pi \int_{0}^{\pi/2} 1.dx = 4\pi \left(\frac{\pi}{2} - 0\right) = 2\pi^{2} \implies I = \pi^{2}$$

Q. 8. The value of
$$\int_{1}^{e^{37}} \frac{\pi \sin(\pi \ln x)}{x} dx \text{ is}$$
(1997 - 2 Marks)

Ans. 2

Solution.

Let
$$I = \int_{1}^{e^{37}} \frac{\pi \sin(\pi \ln x)}{x} dx$$

Let $\pi \ln x = t$
 $\Rightarrow \frac{\pi}{x} dx = dt$ also as $x \to 1, t \to 0, x \to e^{37}, t \to 37\pi$
 $\therefore I = \int_{0}^{37\pi} \sin t \, dt = [-\cos t]_{0}^{37\pi} = -\cos 37\pi + 1$
 $= -(-1) + 1 = 2$

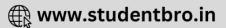
Q. 9. Let $\frac{d}{dx}F(x) = \frac{e^{\sin x}}{x}$, x > 0. If $\int_{1}^{4} \frac{2e^{\sin x^{2}}}{x} dx = F(k) - F(1)$ then one of the possible values of k is (1997 - 2 Marks)

Ans. 16

Solution.

$$\int_{1}^{4} \frac{2e^{\sin x^{2}}}{x} dx = F(k) - F(1) = [F(x)]_{1}^{k}$$

Put $x^{2} = t$



:. 2xdx = dt; At x = 1, t = 1 and at x = 4, t = 16:. $I = \int_{1}^{16} \frac{e^{\sin t}}{t} dt = F[(t)]_{1}^{16}$: k = 16.

True / False

Q. 1. The value of the integral
$$\int_{0}^{2a} \left[\frac{f(x)}{\{f(x)+f(2a-x)\}}\right] dx$$
 is equal to a. (1997 - 2 Marks)

Ans. T

Solution.

Let
$$I = \int_{0}^{2a} \frac{f(x)}{f(x) + f(2a - x)} dx$$
 ... (1)

$$= \int_{0}^{2a} \frac{f(2a-x)}{f(2a-x) + f[2a-(2a-x)]} dx$$

[Using $\int_{0}^{a} f(x) dx = \int_{0}^{a} f(a-x) dx$]

$$I = \int_{0}^{2a} \frac{f(2a-x)}{f(2a-x) + f(x)} \dots (2)$$

Adding (1) and (2), we get

$$2I = \int_{0}^{2a} \frac{f(x) + f(2a - x)}{f(x) + f(2a - x)} dx = \int_{0}^{2a} 1 dx$$
$$= [x]_{0}^{2a} = 2a \implies I = a$$

 \therefore The given statement is true.





Subjective Problems of Definite Integrals & Applications (Part - 1)

Q. 1. Find the area bounded by the curve $x^2 = 4y$ and the straight line x = 4y - 2. (1981 - 4 Marks)

Ans. $\frac{9}{8}$ sq. units

Solution. To find the area bounded by

$$x^2 = 4y$$
 ...(1)

which is an upward parabola with vertex at (0, 0).

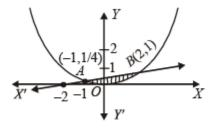
which is a st. line with its intercepts as -2 and 1/2 on axes. For Pt's of intersection of

(1) and (2) putting value of 4y fom (2) in (1) we get

 $x^2 = x+2 \Rightarrow x^2 - x - 2 = 0 \Rightarrow (x-2)(x+1) = 0$

 \Rightarrow x = 2,-1 \Rightarrow y = 1,1 /4

 \therefore A(-1,1 / 4)B(2,1).



Shaded region in the fig is the req area.





$$\therefore \text{ Required area} = \int_{-1}^{2} (y_{line} - y_{parabola}) dx$$

= $\int_{-1}^{2} \left(\frac{x+2}{4} - \frac{x^{2}}{4} \right) dx = \frac{1}{4} \left[\frac{x^{2}}{2} + 2x - \frac{x^{3}}{3} \right]_{-1}^{2}$
= $\frac{1}{4} \left[\left(2 + 4 - \frac{8}{3} \right) - \left(\frac{1}{2} - 2 + \frac{1}{3} \right) \right] = 9/8 \text{ sq. units}$
Q. 2. Show that: $\lim_{n \to \infty} \left(\frac{1}{n+1} + \frac{1}{n+2} + \dots + \frac{1}{6n} \right) = \log 6$ (1981 - 2 Marks)

Solution. We know that in integration as a limit sum

$$\int_{0}^{1} f(x)dx = \lim_{n \to \infty} \frac{1}{n} \sum_{r=1}^{n} f(r/n)$$

Similarly the given series can be written as

$$\lim_{n \to \infty} \left(\frac{1}{n+1} + \frac{1}{n+2} + \dots + \frac{1}{6n} \right) = \lim_{n \to \infty} \sum_{r=1}^{5n} \frac{1}{n+r}$$

$$= \lim_{n \to \infty} \frac{1}{n} \sum_{r=1}^{5n} \frac{1}{1+\frac{r}{n}}$$

$$= \int_{0}^{5} \frac{1}{1+x} dx = [\log |1+x|]_{0}^{5} = \log 6 - \log 1 = \log 6$$
Q. 3. Show that $\int_{0}^{\pi} xf (\sin x) dx = \frac{\pi}{2} \int_{0}^{\pi} f(\sin x) dx$. (1982 - 2 Marks)

Solution. Let $I = \int_{0}^{\pi} xf (\sin x) dx$... (1)
$$\Rightarrow I = \int_{0}^{\pi} (\pi - x) f(\sin x) dx$$
Adding (1) and (2), we get, $2I = \int_{0}^{\pi} \pi f(\sin x) dx$

$$I = \frac{\pi}{2} \int_{0}^{\pi} f(\sin x) dx$$

Hence Proved.
Q. 4. Find the value of $\int_{-1}^{3/2} |x \sin \pi x| dx$
(1982 - 3 Marks)
Ans. $\frac{3}{\pi} + \frac{1}{\pi^2}$

Solution.

$$\int_{-1}^{3/2} |x \sin \pi x| dx$$

For $-1 \le x < 0 \implies -\pi < p x < 0 \implies \sin \pi x < 0$
 $\implies x \sin \pi x > 0$
For $1 < x < 3/2 \implies \pi < \pi x < 3\pi/2 \implies \sin \pi x < 0$
 $\implies x \sin \pi x < 0$

$$\int_{-1}^{3/2} |x \sin \pi x| dx = \int_{-1}^{1} x \sin \pi x dx + \int_{1}^{3/2} (-x \sin \pi x) dx$$

$$= 2\int_{0}^{1} x \sin \pi x dx - \int_{1}^{3/2} x \sin \pi x dx$$

$$= 2\left[\frac{-x \cos \pi x}{\pi} + \frac{\sin \pi x}{\pi^2}\right]_{0}^{1} - \left[\frac{-x \cos \pi x}{\pi} + \frac{\sin \pi x}{\pi^2}\right]_{1}^{3/2}$$

$$= 2\left[\left(\frac{-\cos \pi}{\pi} + 0\right) - (0 + 0)\right]$$

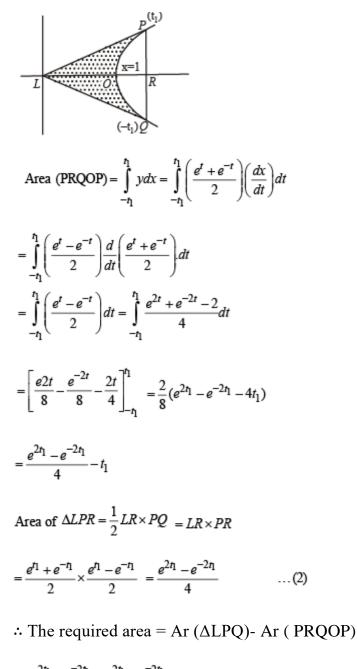
$$-\left[\left(\frac{-3/2 \cos 3\pi/2}{\pi} + \frac{\sin 3\pi/2}{\pi^2}\right) - \left(\frac{-\cos \pi}{\pi} + \frac{\sin \pi}{\pi^2}\right)$$

$$= 2\left[\frac{1}{\pi}\right] - \left[-\frac{1}{\pi^2} - \frac{1}{\pi}\right] = \frac{2}{\pi} + \frac{1}{\pi^2} + \frac{1}{\pi} = \frac{3}{\pi} + \frac{1}{\pi^2}$$

b For any real t, $x = \frac{e^{t} + e^{-t}}{2}$, $y = \frac{e^{t} - e^{-t}}{2}$ is a point on the hyperbola $x^2 - y^2 = 1$. Show that the area bounded by this hyperbola and the lines joining its centre to the points corresponding to t_1 and $-t_1$ is t_1 . (1982 - 3 Marks)

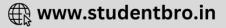


Solution. Let $P(t_1)$ and $Q(-t_1)$ be two points on the hyperbola.



$$= \frac{e^{2t_1} - e^{-2t_1}}{4} - \frac{e^{2t_1} - e^{-2t_1}}{4} + t_1 = t_1$$

Evaluate:
$$\int_{0}^{\pi/4} \frac{\sin x + \cos x}{9 + 16 \sin 2x} dx$$
 (1983 - 3 Marks)



Ans.
$$\frac{1}{20}\log 3$$

Solution.

$$I = \int_{0}^{\pi/4} \frac{\sin x + \cos x}{9 + 16\sin 2x} dx$$

Let sin x - cox x = t \Rightarrow as x \rightarrow 0,t \rightarrow -1 as x $\rightarrow \pi / 4$,t $\rightarrow 0$

$$\Rightarrow (\cos x + \sin x)dx = dt$$

Also,
$$t^2 = 1 - \sin 2x \Rightarrow \sin 2x = 1 - t^2$$

$$I = \int_{-1}^{0} \frac{dt}{9 + 16(1 - t^2)} = \int_{-1}^{0} \frac{dt}{25 - 16t^2}$$

$$= \frac{1}{16} \int_{-1}^{0} \frac{dt}{\left(\frac{5}{4}\right)^2 - t^2} = \frac{1}{16} \cdot \frac{1}{2 \cdot \frac{5}{4}} \log \left[\left| \frac{\frac{5}{4} + t}{\frac{5}{4} - t} \right| \right]_{-1}^{0}$$

$$=\frac{1}{40}\left[\log 1 - \log \frac{1}{9}\right] = \frac{\log 9}{40} = \frac{2\log 3}{40} = \frac{1}{20}\log 3$$

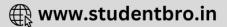
Q. 7. Find the area bounded by the x-axis, part of the curve $y = \left(1 + \frac{8}{x^2}\right)$ and the ordinates at x = 2 and x = 4. If the ordinate at x = a divides the area into two equal parts, find a. (1983 - 3 Marks)

Ans. $a = 2\sqrt{2}$

Solution.

$$y = 1 + \frac{8}{x^2}$$

Req. area = $\int_{2}^{4} y dx = \int_{2}^{4} \left(1 + \frac{8}{x^2}\right) dx = \left[x - \frac{8}{x}\right]_{2}^{4} = 4$



If x = 4a bisects the area then we have

$$\int_{2}^{a} \left(1 + \frac{8}{x^{2}}\right) dx = \left[x - \frac{8}{x}\right]_{2}^{a} = \left[a - \frac{8}{a} - 2 + 4\right] = \frac{4}{2}$$

$$\Rightarrow \quad a - \frac{8}{a} = 0 \Rightarrow a^{2} = 0 \Rightarrow \quad a = \pm 2\sqrt{2}$$
Since $2 < a < 4$ $\therefore a = 2\sqrt{2}$

$$Q. 8. \text{ Evaluate the following } \int_{0}^{\frac{1}{2}} \frac{x \sin^{-1} x}{\sqrt{1 - x^{2}}} dx$$

Ans.
$$\frac{6-\pi\sqrt{3}}{12}$$

Solution.

Let
$$I = \int_{0}^{1/2} \frac{x \sin^{-1} x}{\sqrt{1 - x^2}} dx$$

Put $x = \sin\theta \Rightarrow dx = \cos\theta d \theta$

Also when
$$x = 0$$
, $\theta = 0$

and when x = 1/2, $\theta = \theta / 6$

Thus,
$$I = \int_{0}^{\pi/6} \frac{\sin\theta \sin^{-1}(\sin\theta)}{\sqrt{1-\sin^2\theta}} \cos\theta \, d\theta$$


 $\Rightarrow I = \int_{0}^{\pi/6} \theta \sin\theta \, d\theta$

Integrating the above by parts, we get

$$I = [\theta(-\cos\theta)]_0^{\pi/6} + \int_0^{\pi/6} 1 \cdot \cos\theta d\theta$$
$$= [-\theta\cos\theta + \sin\theta]_0^{\pi/6} = \frac{-\pi}{6} \cdot \frac{\sqrt{3}}{2} + \frac{1}{2} = \frac{6 - \pi\sqrt{3}}{12}$$

Get More Learning Materials Here : 💻

(1984 - 2 Marks)



Q. 9. Find the area of the region bounded by the x-axis and the curves defined by (1984 - 4 Marks)

$$y = \tan x, \quad -\frac{\pi}{3} \le x \le \frac{\pi}{3}, \quad y = \cot x, \quad \frac{\pi}{6} \le x \le \frac{3\pi}{2}$$

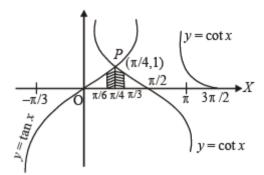
Ans.
$$\log \frac{3}{2}$$
 sq. units

Solution. To find the area bold by x - axis and curves

y = tan x,
$$-\pi/3 \le x \le \pi/3 \dots (1)$$

and y = cot x, $\pi/6 \le x \le 3\pi/2 \dots (2)$

The curves intersect at P, where tan $x = \cot x$, which is satisfied at $x = \pi / 4$ within the given domain of x.



The required area is shaded area

$$A = \int_{\pi/6}^{\pi/4} \tan x \, dx + \int_{\pi/4}^{\pi/3} \cot x \, dx$$

= $[\log \sec x]_{\pi/6}^{\pi/4} + [\log \sin x]_{\pi/4}^{\pi/3}$
= $\left(\log \sqrt{2} - \log \frac{2}{\sqrt{3}}\right) + \left(\log \frac{\sqrt{3}}{2} - \log \frac{1}{\sqrt{2}}\right)$
= $2\left(\log \sqrt{2} \cdot \frac{\sqrt{3}}{2}\right) = 2\log \sqrt{\frac{3}{2}} = \log 3/2$ sq. units

Q. 10. Given a function f(x) such that (1984 - 4 Marks)(i) it is integrable over every interval on the real line and





(ii) f (t + x) = f (x), for every x and a real t, then show that the integral $\int_{a}^{a+t} f(x) dx$ is independent of a.

Solution.

Let
$$\int f(x)dx = F(x) + c$$

Then $F'(x) = f(x)$...(1)
Now $I = \int_{a}^{a+t} f(x)dx = F(a+t) - F(a)$
 $\therefore \quad \frac{dI}{da} = F'(a+t) - F(a) = f(a+t) - f(a)$
[Using eq. (1)]
 $= f(a) - f(a)$ [Using given condition]

$$= f(a) - f(a)$$
 [Usi
=0

This shows that I is independent of a.

Q. 11. Evaluate the following
$$\frac{\pi^{2}}{0} \frac{x \sin x \cos x}{\cos^{4} x + \sin^{4} x} dx \qquad (1985 - 2\frac{1}{2} \text{ Marks})$$

Ans. 16

Solution.

Let
$$I = \int_{0}^{\pi/2} \frac{x \sin x \cos x}{\cos^4 x + \sin^4 x} dx$$
 ...(1)

$$I = \int_{0}^{\pi/2} \frac{(\pi/2 - x) \sin(\pi/2 - x) \cos(\pi/2 - x)}{\cos^4(\pi/2 - x) + \sin^4(\pi/2 - x)} dx$$
[Using $\int_{0}^{a} f(x) dx = \int_{0}^{a} f(a - x) dx$]

$$\Rightarrow I = \int_{0}^{\pi/2} \frac{(\pi/2 - x)\sin x \cos x}{\sin^4 x + \cos^4 x} dx \qquad \dots (2)$$

Adding (1) and (2), we get

$$2I = \frac{\pi}{2} \int_{0}^{\pi/2} \frac{\sin x \cos x}{\sin^4 x + \cos^4 x} dx$$
$$\Rightarrow I = \frac{\pi}{4} \int_{0}^{\pi/2} \frac{\sec^2 x \tan x}{\tan^4 x + 1} dx$$

$$= \frac{\pi}{2 \times 4} \int_{0}^{\pi/2} \frac{2 \tan x \sec^2 x \, dx}{1 + (\tan^2 x)^2}$$

Put $\tan^2 x = t \implies 2 \tan x \sec^2 x \, dx = dt$

Also as $x \to 0, t \to 0$; as $x \to \pi/2, t \to \infty$

$$\therefore I = \frac{\pi}{8} \int_{0}^{\infty} \frac{dt}{1+t^2} = \frac{\pi}{8} [\tan^{-1} t]_{0}^{\infty} = \frac{\pi}{8} [\pi/2 - 0] = \pi^2 / 16$$

Q. 12. Sketch the region bounded by the curves $y = \sqrt{5-x^2}$ and y = |x - 1| and find its area. (1985 - 5 Marks)

Ans. $\frac{5\pi-2}{4}$ sq. units

Solution. The given curves are

$$y = \sqrt{5 - x^2}$$
 ...(1)
 $y = |x - 1| \dots (2)$


We can clearly see that (on squaring both sides of (1)) eq. (1) represents a circle. But as

y is + ve sq. root, \therefore (1) represents upper half of circle with centre (0, 0) and radius $\sqrt{5}$.

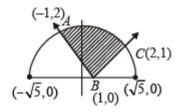
Eq. (2) represents the curve

$$y = \begin{cases} -x+1 & \text{if } x < 1\\ x-1 & \text{if } x \ge 1 \end{cases}$$





Graph of these curves are as shown in figure with point of intersection of $y = \sqrt{5-x^2}$ and y = -x+1 as A(-1,2) and of $y = \sqrt{5-x^2}$ and y = x-1 as C(2,1)



The required area = Shaded area

$$= \int_{-1}^{2} (y_{(1)} - y_{(2)}) dx = \int_{-1}^{2} \sqrt{5 - x^{2}} dx - \int_{-1}^{2} |x - 1| dx$$

$$= \left[\frac{x}{2} \sqrt{5 - x^{2}} + \frac{5}{2} \sin^{-1} \left(\frac{x}{\sqrt{5}} \right) \right]_{-1}^{2} - \frac{1}{1} \left\{ -(x - 1) \right\} dx - \int_{-1}^{2} (x - 1) dx$$

$$= \left(\frac{2}{2} \sqrt{5 - 4} + \frac{5}{4} \sin^{-1} \frac{2}{\sqrt{5}} \right) - \left(-\frac{1}{2} \sqrt{5 - 1} + \frac{5}{2} \sin^{-1} \left(-\frac{1}{\sqrt{5}} \right) \right)$$


$$- \left(-\frac{x^{2}}{2} + x \right)_{-1}^{1} - \left(\frac{x^{2}}{2} - x \right)_{1}^{2}$$

$$= 1 + \frac{5}{2} \sin^{-1} \frac{2}{\sqrt{5}} + 1 + \frac{5}{2} \sin^{-1} \left(\frac{1}{\sqrt{5}} \right) - \left[\left(-\frac{1}{2} + 1 \right) - \left(-\frac{1}{2} - 1 \right) \right] - \left[(2 - 2) - \left(\frac{1}{2} - 1 \right) \right]$$

$$= 2 + \frac{5}{2} \left[\sin^{-1} \frac{2}{\sqrt{5}} + \sin^{-1} \frac{1}{\sqrt{5}} \right] - 2 - \frac{1}{2}$$

$$= \frac{5}{2} \left[\sin^{-1} \frac{2}{\sqrt{5}} + \cos^{-1} \frac{2}{\sqrt{5}} \right] - \frac{1}{2} = \frac{5}{2} \left(\frac{\pi}{2} \right) - \frac{1}{2}$$

$$= \frac{5\pi - 2}{4} \text{ square units.}$$
Q. 13. Evaluate: $\int_{0}^{\pi} \frac{x dx}{1 + \cos \alpha \sin x}, 0 < \alpha < \pi$
(1986 - 2¹/₂ Marks)
Ans. $\frac{\pi \alpha}{\sin \alpha}$



Solution.

Let
$$I = \int_{0}^{\pi} \frac{x \, dx}{1 + \cos \alpha \sin x}$$
...(1)

$$I = \int_{0}^{\pi} \frac{(\pi - x) \, dx}{1 + \cos \alpha (\sin(\pi - x))}$$
[Using $\int_{0}^{a} f(x) \, dx = \int_{0}^{a} f(a - x) \, dx$]

$$\therefore \quad I = \int_{0}^{\pi} \frac{(\pi - x) \, dx}{1 + \cos \alpha \sin x}$$
...(2)

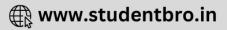
Adding (1) and (2), we get

$$2I = \int_{0}^{\pi} \frac{x + \pi - x}{1 + \cos \alpha \sin x} dx = \int_{0}^{\pi} \frac{\pi}{1 + \cos \alpha \sin x} dx$$

$$\therefore \quad I = \frac{\pi}{2} \int_{0}^{\pi} \frac{1}{1 + \cos \alpha \sin x} dx = \frac{\pi}{2} \cdot 2 \int_{0}^{\pi/2} \frac{1}{1 + \cos \alpha \sin x} dx$$
$$= \pi \int_{0}^{\pi/2} \frac{1}{1 + \cos \alpha \cdot \frac{2 \tan x/2}{1 + \tan^2 x/2}} dx$$
$$= \pi \int_{0}^{\pi/2} \frac{\sec^2}{1 + \tan^2 x/2 + 2\cos \alpha \tan x/2} dx$$

Put
$$\tan x/2 = t$$
, $\frac{1}{2}\sec^2 \frac{x}{2}dx = dt \implies \sec^2 x/2dx = 2dt$
Also when $x \to 0, t \to 0$ as $x \to \pi 2, t \to 1$
 $\therefore I = \pi \int_{-\infty}^{1} \frac{2dt}{2} dt$

$$\therefore \quad I = \pi \int_{0}^{\infty} \frac{2\alpha t}{t^2 + (2\cos\alpha)t + 1}$$



$$= 2\pi \int_{0}^{1} \frac{dt}{(t+\cos\alpha)^{2}+1-\cos^{2}\alpha} = 2\pi \int_{0}^{1} \frac{dt}{(t+\cos\alpha)^{2}+\sin^{2}\alpha}$$
$$= 2\pi \cdot \frac{1}{\sin\alpha} \left[\tan^{-1} \left(\frac{t+\cos\alpha}{\sin\alpha} \right) \right]_{0}^{1}$$
$$= \frac{2\pi}{\sin\alpha} \left[\tan^{-1} \left(\frac{1+\cos\alpha}{\sin\alpha} \right) - \tan^{-1} \left(\frac{\cos\alpha}{\sin\alpha} \right) \right]$$
$$= \frac{2\pi}{\sin\alpha} \left[\tan^{-1} \left(\frac{2\cos^{2}\alpha/2}{2\sin\alpha/2\cos\alpha/2} \right) - \tan^{-1} (\cot\alpha) \right]$$
$$= \frac{2\pi}{\sin\alpha} \left[\tan^{-1} (\cot\alpha/2) - \tan^{-1} (\cot\alpha) \right]$$
$$= \frac{2\pi}{\sin\alpha} \left[\tan^{-1} (\tan^{-1} (\pi/2 - \alpha/2)) - \tan^{-1} (\tan(\pi/2 - \alpha)) \right]$$
$$= \frac{2\pi}{\sin\alpha} \left[\frac{\pi}{2} - \frac{\alpha}{2} - \frac{\pi}{2} + \alpha \right] = \frac{2\pi}{\sin\alpha} \left[\frac{\alpha}{2} \right] = \frac{\pi\alpha}{\sin\alpha}$$

Q. 14. Find the area bounded by th e curves, $x^2 + y^2 = 25$, $4y = |4 - x^2|$ and x = 0 above the x-axis. (1987 - 6 Marks)

Ans. $4+25\sin^{-1}\frac{4}{5}$

Solution. We have to find the area bounded by the curves

$$x^{2} + y^{2} = 25$$
 ...(1)
 $4y = |4 - x^{2}|$...(2)
 $x = 0$...(3)

and above x-axis.

Now, $4y = |4x - x^2| = \begin{cases} 4 - x^2, \text{if } x^2 < 4 \\ x^2 - 4, \text{if } x^2 \ge 4 \end{cases}$ $4y = \begin{cases} 4 - x^2, \text{if } -2 < x < 2 \\ x^2 - 4, \text{if } x \ge 2 \text{ or } \le -2 \end{cases}$

Thus we have three curves

Get More Learning Materials Here :

🕀 www.studentbro.in

(I) Circle $x^2 + y^2 = 25$ (II) P_1 : Parabola, $x^2 = -4(y-1), -2 \le x \le 2$ (III) P_2 : Parabola, $x^2 = 4(y+1), x \ge 2 \text{ or } x \le -2$ (I) and (II) intersect at $-4y + 4 + y^2 = 25$

or
$$(y - 2)^2 = 5^2 : y - 2 = \pm 5 \ y = 7, y = -3$$

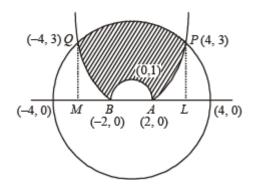
y = -3, 7 are rejected since.

y = -3 is below x-axis and

y = 7 gives imaginary value of x. So, (I) and (II) do not intersect but II intersects x-axis at (2, 0) and (-2, 0). (I) and (III) intersect at

$$4y+4+y^2 = 25$$
 or $(y+2)^2 = 5^2$
∴ $y+2=\pm 5$ ∴ $y=3,-7$.

y = -7 is rejected, y = 3 gives the points above x-axis. When y = 3, $x = \pm 4$. Hence the points of intersection of (I) and (III) are (4, 3) and (-4, 3). Thus we have the shape of the curve as given in figure



Required area is

$$= 2 \left[\int_{0}^{4} y_{circle} dx - \int_{0}^{2} y_{P_1} dx - \int_{2}^{4} y_{P_2} dx \right]$$
$$= 2 \left[\int_{0}^{4} \sqrt{25 - x^2} dx - \frac{1}{4} \int_{0}^{2} (4 - x^2) dx - \frac{1}{4} \int_{0}^{4} (x^2 - 4) dx \right]$$

$$=2\left[\left[\frac{x}{2}\sqrt{25-x^{2}}+\frac{25}{2}\sin^{-1}\frac{x}{5}\right]_{0}^{4}-\frac{1}{4}\left(4x-\frac{x^{3}}{3}\right)_{0}^{2}-\frac{1}{4}\left(\frac{x^{3}}{3}-4x\right)_{2}^{4}\right]$$



$$= 2 \left[6 + \frac{25}{2} \sin^{-1} \frac{4}{5} - \frac{4}{3} - \frac{4}{3} - \frac{4}{3} \right]$$
$$= 12 + 25 \sin^{-1} \frac{4}{5} - 8 = 4 + 25 \sin^{-1} \frac{4}{5}$$

Q. 15. Find the area of the region bounded by the curve C : $y = \tan x$, tangent drawn to C at $x = \pi/4$ and the x-axis. (1988 - 5 Marks)

Ans.
$$\frac{1}{2} \left[\log 2 - \frac{1}{2} \right]$$
 sq. units

Solution. The given curve is $y = \tan x \dots (1)$

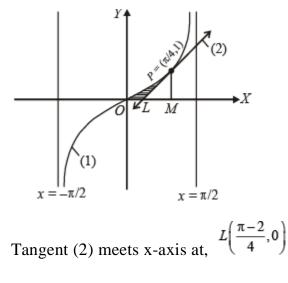
Let P be the point on (1) where $x = \pi / 4$

 \therefore y = tan p / 4=1 i.e. co-ordinates of P are (π / 4,1)

: Equation of tangent at P is y - 1 = $2(x - \pi / 4)$


or $y = 2x + 1 - \pi/2 \dots (2)$

The graph of (1) and (2) are as shown in the figure.



Now the required area = shaded area

= Area OPMO - Ar (
$$\Delta$$
PLM)



$$= \int_{0}^{\pi/4} \tan x \, dx - \frac{1}{2} (OM - OL) PM$$

= $[\log \sec x]_{0}^{\pi/4} - \frac{1}{2} \left\{ \frac{\pi}{4} - \frac{\pi - 2}{4} \right\} \cdot 1 = \frac{1}{2} \left[\log 2 - \frac{1}{2} \right] \text{ sq.units.}$
Evaluate $\int_{0}^{1} \log[\sqrt{1 - x} + \sqrt{1 + x}] dx$
Q. 16. (1988 - 5 Marks)

Ans.
$$\frac{1}{2} \left[\log 2 + \frac{\pi}{2} - 1 \right]$$

Solution.

Let
$$I = \int_{0}^{1} 1.\log[\sqrt{1-x} + \sqrt{1+x}] dx$$

Intergrating by parts, we get

$$\begin{split} I &= [x \log(\sqrt{1-x} + \sqrt{1+x})]_0^1 \\ &- \int_0^1 x \cdot \frac{1}{\sqrt{1-x} + \sqrt{1+x}} \cdot \left[\frac{-1}{2\sqrt{1-x}} + \frac{1}{2\sqrt{1+x}} \right] dx \\ &= \log \sqrt{2} - \int_0^1 x \cdot \frac{(\sqrt{1+x} - \sqrt{1-x})}{(\sqrt{1+x} + \sqrt{1-x})(\sqrt{1+x} - \sqrt{1-x})} - \frac{(\sqrt{1-x} - \sqrt{1+x})}{2\sqrt{1-x^2}} dx \\ &= \frac{1}{2} \log 2 + \frac{1}{2} \int_0^1 \frac{x(\sqrt{1+x} - \sqrt{1-x})^2}{(1+x-1+x)\sqrt{1-x^2}} dx \\ &= \frac{1}{2} \log 2 + \frac{1}{2} \int_0^1 \frac{1+x+1-x-2\sqrt{1-x^2}}{2\sqrt{1-x^2}} dx \\ &= \frac{1}{2} \log 2 + \frac{1}{2} \int_0^1 \frac{1+x+1-x-2\sqrt{1-x^2}}{2\sqrt{1-x^2}} dx \\ &= \frac{1}{2} \log 2 + \frac{1}{2} \int_0^1 \frac{1}{\sqrt{1-x^2}} dx - \frac{1}{2} \int_0^1 1 dx \\ &= \frac{1}{2} [\log 2 + (\sin^{-1}x)_0^1 - (x)]_0^1 = \frac{1}{2} [\log 2 + \pi/2 - 1] \end{split}$$

Subjective Problems of Definite Integrals & Applications (Part - 2)

Q. 17. If f and g are continuous function on [0, a] satisfying f(x) = f(a - x) and g(x) + g(a - x) = 2, then show that (1989 - 4 Marks)

Solution.

Let
$$I = \int_{0}^{a} f(x)g(x)dx = \int_{0}^{a} f(a-x)g(a-x)dx$$

[Using the prop. $\int_{0}^{a} f(x)dx = \int_{0}^{a} f(a-x)dx$]
 $= \int_{0}^{a} f(x)(2-g(x))dx$
As given that $f(a-x) = f(x)$ and $g(a-x) + g(x) = 2$
 $= 2\int_{0}^{a} f(x)dx - \int_{0}^{a} f(x)g(x)dx$; $\therefore I = 2\int_{0}^{a} f(x)dx - I$
 $\Rightarrow 2I = 2\int_{0}^{a} f(x)dx \Rightarrow I = \int_{0}^{a} f(x)dx$

Hence the result.

Q. 18. Show that
$$\int_{0}^{\pi/2} f(\sin 2x) \sin x \, dx = \sqrt{2} \int_{0}^{\pi/4} f(\cos 2x) \cos x \, dx$$

(1990 - 4 Marks)

Regional www.studentbro.in

Solution.

We have,
$$I = \int_{0}^{\pi/2} f(\sin 2x) \cos x dx$$
 ...(1)
 $I = \int_{0}^{\pi/2} f(\sin 2x) \sin x dx$...(2)

[Using property
$$\int_{0}^{a} f(x)dx = \int_{0}^{a} f(a-x)dx$$
]

Adding (1) and (2), we get

$$2I = \int_{0}^{\pi/2} f(\sin 2x)(\cos x + \sin x)dx$$
$$\Rightarrow 2I = 2\int_{0}^{\pi/4} f(\sin 2x)(\sin x + \cos x)dx$$

[Using the property,

$$\int_{0}^{2a} f(x)dx = 2\int_{0}^{a} f(x)dx \text{ when } f(2a-x) = f(x)]$$

$$\Rightarrow I = \int_{0}^{\pi/4} f(\sin 2x)(\sin x + \cos x)dx$$

$$= \sqrt{2} \int_{0}^{\pi/4} f(\sin 2x)\sin(\pi/4 + x)dx$$

$$= \sqrt{2} \int_{0}^{\pi/4} f\left[\sin\left(2\left(\frac{\pi}{4} - x\right)\right)\right]\sin(\pi/4 + \pi/4 - x)dx$$

Using the property

$$\begin{bmatrix} a \\ b \\ 0 \end{bmatrix} f(x)dx = \int_{0}^{a} f(a-x)dx$$

$$= \sqrt{2} \int_{0}^{\pi/4} f(\cos 2x)\cos xdx$$
Hence Proved.

Q. 19. Prove that for any positive integer k, $\cos (2k-1) x$] (1990 - 4 Marks)

Hence prove that $\int_{0}^{\pi/2} \sin 2kx \cot x \, dx = \frac{\pi}{2}$

$$\frac{\sin 2kx}{\sin x} = \frac{1}{2[\cos x + \cos 3x + \dots + 1]}$$

Regional www.studentbro.in

Solution. To prove : $\frac{\sin 2kx}{\sin x} = 2[\cos x + \cos 3x + \dots + \cos(2k-1)x]$

It is equivalent to prove that

 $\sin 2kx = 2 \sin x \cos x + 2 \cos 3x \sin x + ... + 2 \cos(2k-1) x \sin x$

Now, R.H.S. = $(\sin 2 x) + (\sin 4 x - \sin 2x) + (\sin 6 x - \sin 4x) + \dots + (\sin 2kx - \sin(2k-2)x)$

= sin2kx = L.H.S. Hence Proved.

Now
$$\int_{0}^{\pi/2} \sin 2kx \cot x dx = \int_{0}^{\pi/2} \frac{\sin 2kx}{\sin x} \cdot \cos x dx$$

= $\int_{0}^{\pi/2} 2(\cos x + \cos 3x + \dots + \cos(2k - 1)x) \cos x dx$

[Using the identity proved above]

$$= \int_{0}^{\pi/2} [2\cos^{2} x + 2\cos 3x \cos x + 2\cos 5x \cos x + ... + 2\cos(2k-1) x \cos x] dx$$

$$= \int_{0}^{\pi/2} [(1 + \cos 2x) + (\cos 4x + \cos 2x) + (\cos 6x + \cos 4x) + (\cos 2kx) + \cos(2k-2) x] dx$$

$$= \int_{0}^{\pi/2} 1 + 2[\cos 2x + \cos 4x + \cos 6x + ... + \cos(2k-2)x] + \cos 2k x dx$$

$$= \left[x + 2 \left\{ \frac{\sin 2x}{2} + \frac{\sin 4x}{4} + \frac{\sin 6x}{6} + ... + \frac{\sin(2k-2)x}{2k-2} \right\} + \frac{\sin 2kx}{2k} \right]_{0}^{\pi/2}$$

$$= \pi /2 \quad [\because \sin n\pi = 0, \forall n \in N]$$

Hence Proved

Q. 20. Compute the area of the region bounded by the curves y = ex In xand $y = \frac{\ln x}{ex}$ where $\ln e = 1$. (1990 - 4 Marks)

CLICK HERE

≫

🕀 www.studentbro.in

Ans.
$$\frac{e^2-5}{4e}$$

Solution. The given curves are

 $y = ex logex \dots (1)$

 $y = \frac{\log_e x}{ex}$... (2) and

> log x еx

The two curves intersect where $ex \log x$

$$\Rightarrow \left(ex - \frac{1}{ex}\right) \log x = 0 \implies x = \frac{1}{e} \text{ or } x = 1$$

At $x = 1/e$ or $ex = 1$, $\log x = -\log e = -1$, $y = -1$

At x = 1/e or ex = 1, $\log x = -\log e = -1$, y = -1So that $\left(\frac{1}{e}, -1\right)$ is one point of intersection and at x = 1,

 $\log 1 = 0 \therefore y = 0$

 \therefore (1, 0) is the other common point of intersection of the curves. Now in between these $\frac{1}{- < x < 1}$

two points,

or
$$\log\left(\frac{1}{e}\right) < \log x < \log 1$$
, or $-1 < \log x < 0$

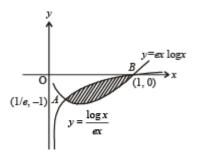
i.e. $\log x$ is -ve, throughout

$$\therefore \quad y_1 = ex \log_e x, y_2 = \frac{\log_e x}{ex}$$

 $\frac{1}{-} < x < 1$. Clearly under the condition stated above $y_1 < y_2$ both being –ve in the interval The rough sketch of the two curves is as shown in fig. and shaded area is the required area.

Get More Learning Materials Here :

🕀 www.studentbro.in



 \therefore The required area = shaded area

$$\begin{aligned} &= \left| \int_{1/e}^{1} (y_1 - y_2) dx \right| = \left| \int_{1/e}^{1} \left[ex \log x - \frac{\log x}{ex} \right] dx \\ &= \left| e \int_{1/e}^{1} x \log x - \frac{1}{e} \int_{1/e}^{1} \frac{\log x}{x} dx \right| \\ &= \left| e \left[\frac{x^2}{2} \log x - \frac{x^2}{4} \right]_{1/e}^{1} - \frac{1}{e} \left[\frac{(\log x)^2}{2} \right]_{1/e}^{1} \right| \\ &= \left| e \left[\left(-\frac{1}{4} \right) - \left(-\frac{1}{2e^2} - \frac{1}{4e^2} \right) \right] - \frac{1}{e} \left[0 - \frac{1}{2} \right] \right| \\ &= \left| e \left[-\frac{1}{4} + \frac{3}{4e^2} \right] + \frac{1}{2e} \right| = \left| \frac{-e}{4} + \frac{3}{4e} + \frac{1}{2e} \right| \\ &= \left| \frac{5}{4e} - \frac{e}{4} \right| = \left| \frac{5 - e^2}{4e} \right| = \frac{e^2 - 5}{4e} \end{aligned}$$

Q. 21. Sketch the curves and identify the region bounded by x = 1/2, x = 2, y = In x and $y = 2^x$. Find the area of this region. (1991 - 4 Marks)

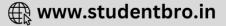
Ans.
$$\frac{4-\sqrt{2}}{\log 2} - \frac{5}{2}\log 2 + \frac{3}{2}$$

Solution. The given curves are $x = 1/2 \dots (1)$, $x = 2 \dots (2)$, $y = \ln x \dots (3)$, $y = 2^x \dots (4)$

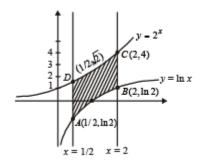
Clearly (1) and (2) represent straight lines parallel to y - axis at distances 1/2 and 2

units from it, respectively. Line x =

(3) at $\left(\frac{1}{2}, -\ln 2\right)$ and (4) at $\left(\frac{1}{2}, \sqrt{2}\right)$. Line x = 2 meets (3) at (2, ln 2) and (4) at (2, 4).



The graph of curves are as shown in the figure.



Required area = ABCDA

$$= \int_{1/2}^{1} (-\ln x) dx + \int_{1/2}^{2} 2^{x} dx - \int_{1}^{2} \ln x dx$$

$$= \int_{1/2}^{2} 2^{x} dx - \int_{1/2}^{2} \ln x dx = \int_{1/2}^{2} (2^{x} - \ln x) dx$$

$$= \left[\frac{2^{x}}{\log 2} - (x \log x - x) \right]_{1/2}^{2}$$

$$= \left(\frac{4}{\log 2} - 2 \log 2 + 2 \right) - \left(\frac{\sqrt{2}}{\log 2} + \frac{1}{2} \log 2 - \frac{1}{2} \right)$$

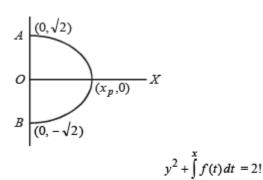
$$= \left(\frac{4}{\log 2} - 2\log 2 + 2\right) - \left(\frac{\sqrt{2}}{\log 2} + \frac{1}{2}\log 2 - \frac{1}{2}\right)$$
$$= \left(\frac{4 - \sqrt{2}}{\log 2} - \frac{5}{2}\log 2 + \frac{3}{2}\right)$$

Q. 22. If 'f' is a continuous function with line y = mx

 $\int_{0}^{\infty} f(t) dt \to \infty \text{ as } |x| \to \infty,$

then show that every

Regional www.studentbro.in



intersects the curve

(1991 - 4 Marks)

≫

CLICK HERE

Solution. We are given that f is a continuous function and

$$\int_{0}^{x} f(t)dt \to \infty as |x| \to \infty$$

To show that ever y line y = mx intersects the curve

$$y^2 + \int_0^x f(t)dt = 2$$

If possible, let y = mx intersects the given curve, then Substituting y = mx in the equation of the curve we get

$$m^2 x^2 + \int_0^x f(t)dt = 2$$
(1)

Consider $F(x) = m^2 x^2 + \int_0^x f(t)dt - 2$

Then F(x) is a continuous function as f(x) is given to be continuous.

Also F (x)
$$\rightarrow \infty$$
 as $|x| \rightarrow \infty$

But F (0) = -2

Thus F(0) = -ve and F(b) = +ve where b is some value of x, and F(x) is continuous.

Therefore F (x) = 0 for some value of x \hat{I} (0,b) or eq. (1) is solvable for x.

Hence y = mx intersects the given curve.

Evaluate
$$\int_{0}^{\pi} \frac{x \sin 2x \sin\left(\frac{\pi}{2} \cos x\right)}{2x - \pi} dx$$
(1991 - 4 Marks)

Ans. $\frac{8}{\pi^{2}}$

Solution.

Let
$$I = \int_0^{\pi} \frac{x\sin(2x)\sin\left(\frac{\pi}{2}\cos x\right)}{2x - \pi} dx$$

Get More Learning Materials Here :

🕀 www.studentbro.in

Consider,
$$2x - p = y n \Rightarrow dx = \frac{dy}{2}$$
, Also, $x = \left(\frac{\pi}{2} + \frac{y}{2}\right)$

When $x \to 0, y \to \mbox{-}\pi$ when $x \to \pi \ , y \to \pi$

 \therefore We get

$$I = \int_{-\pi}^{\pi} \frac{\left(\frac{\pi + y}{2}\right)\sin(\pi + y)\sin\left[\frac{\pi}{2}\cos\left(\frac{\pi}{2} + \frac{y}{2}\right)\right]}{y} \frac{dy}{2}$$

= $\frac{1}{4} \int_{-\pi}^{\pi} \left(\frac{\pi}{y} + 1\right)(-\sin y)\sin\left(\frac{-\pi}{2}\sin\frac{y}{2}\right)dy$
= $\frac{\pi}{4} \int_{-\pi}^{\pi} \frac{\sin y \sin(\pi/2\sin y/2)}{y}dy + \frac{1}{4} \int_{-\pi}^{\pi} \sin y \sin\left(\frac{\pi}{2}\sin\frac{y}{2}\right)dy$
= $0 + \frac{2}{4} \int_{0}^{\pi} \sin y \sin(\pi/2\sin y/2)dy$

[Using
$$\int_{-a}^{a} f(x) dx = 0$$
 if f is odd function
= $2 \int_{0}^{a} f(x) dx$ if f is an even function]

$$\therefore I = \frac{1}{2} \int_0^{\pi} 2\sin y / 2\cos y / 2\sin(\pi/2\sin y/2) \, dy$$

Let $\sin y / 2 = u \Rightarrow \frac{1}{2} \cos y / 2 \, dy = du$

 $\Rightarrow \cos y / 2 dy = 2du$

Also as
$$y \to 0, u \to 0$$
 and as $y \to \pi, u \to 1$

$$\therefore I = \int_0^1 2u \sin\left(\frac{\pi u}{2}\right) du$$
$$= \left[2u \frac{-\cos\frac{\pi u}{2}}{\pi/2}\right]_0^1 + \int_0^1 2 \cdot \frac{2}{\pi} \cos\left(\frac{\pi u}{2}\right) du$$





$$= 0 + \frac{4}{\pi} \frac{\sin\left(\frac{\pi u}{2}\right)}{\pi/2} \bigg|_{0}^{1} = \frac{8}{\pi^{2}} \left(\sin\frac{\pi}{2} - 0\right) = \frac{8}{\pi^{2}}$$

Q. 24. Sketch the region bounded by the curves $y = x^2$ and $y = \frac{2}{1+x^2}$. Find the area. (1992 - 4 Marks)

Ans.
$$\left(\pi - \frac{2}{3}\right)$$
 sq. units

Solution. The given curves are $y = x^2$ and $y = \frac{2}{1+x^2}$. Here $y = x^2$ is upward parabola with vertex at origin.

Also, $y = \frac{2}{1+x^2}$ is a curve symm. with respect to y-axis.

- At x = 0, y = 2 $\frac{dy}{dx} = \frac{-4x}{(1+x^2)^2} < 0$ for x > 0
- \therefore Curve is decreasing on $(0, \infty)$

Moreover
$$\frac{dy}{dx} = 0$$
 at $x = 0$

 \Rightarrow At (0,2) tangent to curve is parallel to x – axis.

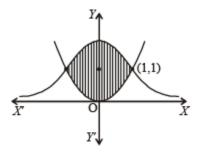
As $x \to \infty$, $y \to 0$

 \therefore y = 0 is asymptote of the given curve.

For the given curves, point of intersection : solving their equations we get x = 1, y = 1, i.e., (1,1).

Thus the graph of two curves is as follows:





:. The required area =
$$2\int_0^1 \left(\frac{2}{1+x^2} - x^2\right) dx$$

= $\left(4\tan^{-1}x - \frac{2x^3}{3}\right)_0^1 = 4 \cdot \frac{\pi}{4} - \frac{2}{3} = \pi - \frac{2}{3}$ sq. units

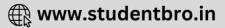
Q. 25. Determine a positive integer $n \le 5$, such $\int_{0}^{1} e^{x} (x-1)^{n} dx = 16-6e$ that (1992 - 4 Marks)

Ans. n = 3

Solution. Given that
$$\int_0^1 e^x (x-1)^n \, dx = 16 - 6e^{-6x}$$

where $n \in N$ and $\ n \leq 5$

To find the value of n.



Using eq. (1), $I_2 = (-1)^3 - 2I_1 = -1 - 2(2 - e) = 2e - 5$ Similarly, $I_3 = (-1)^4 - 3I_2 = 1 - 3(2e - 5) = 16 - 6e$ $\therefore n = 3$

Q. 26. Evalute
$$\int_{2}^{3} \frac{2x^{5} + x^{4} - 2x^{3} + 2x^{2} + 1}{(x^{2} + 1)(x^{4} - 1)} dx.$$
 (1993 - 5 Marks)

Ans. $\frac{1}{2}\log 6 - \frac{1}{10}$ 27. $2n+1-\cos \gamma$

Solution.

$$I = \int_{2}^{3} \frac{2x^{5} + x^{4} - 2x^{3} + 2x^{2} + 1}{(x^{2} + 1)(x^{4} - 1)} dx$$

$$= \int_{2}^{3} \frac{2x^{5} - 2x^{3} + x^{4} + 2x^{2} + 1}{(x^{2} + 1)^{2}(x^{2} - 1)} dx$$

$$= \int_{2}^{3} \frac{2x^{3}(x^{2} - 1) + (x^{2} + 1)^{2}}{(x^{2} + 1)^{2}(x^{2} - 1)} dx$$

$$= \int_{2}^{3} \frac{2x^{3}}{(x^{2} + 1)^{2}} + \int_{2}^{3} \frac{1}{x^{2} - 1} dx$$

$$= \int_{2}^{3} \frac{x^{2} \cdot 2x}{(x^{2} + 1)^{2}} + \left[\frac{1}{2}\log\frac{x - 1}{x + 1}\right]_{2}^{3}$$

$$= \int_{5}^{10} \frac{t - 1}{t^{2}} dt + \frac{1}{2}\left(\log\frac{2}{4} - \log\frac{1}{3}\right)$$

Put $x^2 + 1 = t$, 2 x dx = dt

When $x \rightarrow 2, t \rightarrow 5$, $x \rightarrow 3, t \rightarrow 10$

$$= \int_{5}^{10} \left(\frac{1}{t} - \frac{1}{t^2}\right) dt + \frac{1}{2} \log \frac{3}{2} = \left(\log|t| + \frac{1}{t}\right)_{5}^{10} + \frac{1}{2} \log \frac{3}{2}$$
$$= \log 10 - \log 5 + \frac{1}{10} - \frac{1}{5} + \frac{1}{2} \log \frac{3}{2}$$

$$= \log 2 + \left(-\frac{1}{10}\right) + \frac{1}{2}\log \frac{3}{2} = \frac{1}{2} \left[2\log 2 + \log \frac{3}{2}\right] - \frac{1}{10}$$

= $\frac{1}{2}\log 6 - \frac{1}{10}$
Q. 27. Show that $\int_{0}^{n\pi + v} |\sin x| \, dx = 2n + 1 - \cos v$
 π . (1994 - 4 Marks) where n is a positive integer and $0 \le n < 1$

Ans.
$$2n + 1 - \cos \gamma$$

Solution. To prove that
$$\int_{0}^{n\pi + \nu} |\sin x| \, dx = 2n + 1 - \cos \nu$$

Let
$$I = \int_0^{n\pi + v} |\sin x| dx$$

= $\int_0^v |\sin x| dx + \int_v^{n\pi + v} |\sin x| dx$

Now we know that $|\sin x|$ is a periodic function of period π , So using the property..

$$= \int_{a}^{a+nT} f(x)dx = n \int_{0}^{T} f(x)dx$$

where $n \in I$ and f (x) is a periodic function of period T

We get,
$$I = \int_0^v \sin x \, dx + n \int_0^\pi \sin x \, dx$$

[\therefore $|\sin x| = \sin x$ for $0 \le x \le v$]
 $= (-\cos x)_0^v + n(-\cos x)_0^\pi = -\cos v + 1 + n(1+1)$
 $= 2n + 1 - \cos v = \text{R.H.S.}$

Q. 28. In what ratio does the x-axis divide the area of the region bounded by the parabolas $y = 4x - x^2$ and $y = x^2 - x$? (1994 - 5 Marks)

Ans. 121 : 4

Solution. The given equations of parabola are

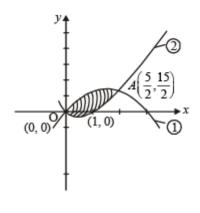
$$y = 4 x - x^2$$
 or $(x - 2)^2 = -(y - 4)$ (1)

and
$$y = x^2 - x$$
 or $\left(x - \frac{1}{2}\right)^2 = \left(y + \frac{1}{4}\right)$ (2)

Solving the equations of two parabolas we get their points of intersection

as $O(0,0), A\left(\frac{5}{2}, \frac{15}{4}\right)$

Here the area below x - axis,



$$A_{1} = \int_{0}^{1} (-y_{2}) dx = \int_{0}^{1} (x - x^{2}) dx$$
$$= \left(\frac{x^{2}}{2} - \frac{x^{3}}{3}\right)_{0}^{1} = \frac{1}{2} - \frac{1}{3} = \frac{1}{6} \text{ sq. units.}$$

Area above x - axis,

 $A_{2} = \int_{0}^{5/2} y_{1} dx - \int_{1}^{5/2} y_{2} dx$ = $\int_{0}^{5/2} (4x - x^{2}) dx - \int_{1}^{5/2} (x^{2} - x) dx$ = $\left(2x^{2} - \frac{x^{3}}{3}\right)_{0}^{5/2} - \left(\frac{x^{3}}{3} - \frac{x^{2}}{2}\right)_{1}^{5/2}$ = $\left(\frac{25}{2} - \frac{125}{24}\right) - \left[\left(\frac{125}{24} - \frac{25}{8}\right) - \left(\frac{1}{3} - \frac{1}{2}\right)\right]$ = $\frac{25}{2} - \frac{125}{12} + \frac{25}{8} - \frac{1}{6} = \frac{300 - 250 + 75 - 4}{24} = \frac{121}{24}$

 \therefore Ratio of areas above x – axis and below x – axis.

$$A_{2}: A_{1} = \frac{121}{24}: \frac{1}{6} = \frac{121}{4} = 121:4$$

Let $I_{m} = \int_{0}^{\pi} \frac{1 - \cos mx}{1 - \cos x} dx$.
Use mathematical induction to prove that $I_{m} = m \pi$, m
= 0, 1, 2, (1995 - 5 Marks)

Solution. Given
$$I_m = \int_0^{\pi} \frac{1 - \cos mx}{1 - \cos x} dx$$

To prove: $I_m = m\pi, m= 0, 1, 2, \dots$

For m = 0

$$I_0 = \int_0^{\pi} \frac{1 - \cos 0}{1 - \cos x} dx = \int_0^{\pi} \frac{1 - 1}{1 - \cos x} dx = 0$$

 \therefore Result is true for m = 0

For m = 1,

$$I_1 = \int_0^{\pi} \frac{1 - \cos x}{1 - \cos x} dx = \int_0^{\pi} 1.dx$$
$$(x)_0^{\pi} = \pi - 0 = \pi$$

 \therefore Result is true for m = 1

Let the result be true for $m \le k$ i.e. $I_k = k\pi$ (1)

Consider
$$I_{k+1} = \int_0^{\pi} \frac{1 - \cos(k+1)x}{1 - \cos x} dx$$

- Now, $1 \cos(k+1)x$
- $= 1 \cos kx \cos x + \sin kx \sin x$
- $= 1 + \cos kx \cos x + \sin kx \sin x 2 \cos kx \cos x$
- $= 1 + \cos(k 1) x 2 \cos kx \cos x$



$$= 2 - (1 - \cos (k - 1) x) - 2 \cos kx \cos x$$

$$= 2 (1 - \cos kx \cos x) - (1 - \cos (k - 1) x)$$

$$= 2 - 2 \cos kx + 2 \cos kx - 2 \cos kx \cos x - [1 - \cos (k - 1) x]$$

$$= 2 (1 - \cos kx) + 2 \cos kx (1 - \cos x) - (1 - \cos (k - 1) x)$$

$$\therefore I_{k+1} = \int_{0}^{\pi} \frac{2(1 - \cos kx) + 2\cos kx(1 - \cos x) - (1 - \cos (k - 1)x)}{1 - \cos x} dx$$

$$= 2\int_{0}^{\pi} \frac{1 - \cos kx}{1 - \cos x} dx + 2\int_{0}^{\pi} \cos kx dx - \int_{0}^{\pi} \frac{1 - \cos (k - 1)x}{1 - \cos x} dx$$

$$= 2I_{k} + 2\left(\frac{\sin kx}{k}\right)_{0}^{\pi} - I_{k-1}$$

$$= 2 (k\pi) + 2(0) - (k - 1)\pi [Using (i)]$$

$$= 2k\pi - k\pi + \pi = (k + 1)\pi$$

Thus result is true for m=k + 1 as well. Therefore by the principle of mathematical induction, given statement is true for all $m = 0, 1, 2, \dots$

Q. 30. Evaluate the definite integral : $\int_{-1/\sqrt{3}}^{1/\sqrt{3}} \left(\frac{x^4}{1-x^4}\right) \cos^{-1}\left(\frac{2x}{1+x^2}\right) dx$ (1995 - 5 Marks)

Ans.
$$\frac{\pi}{12} \left[\pi + 3\log_{e}(2 + \sqrt{3}) - 4\sqrt{3} \right]$$

Solution.

Let
$$I = \int_{-1\sqrt{3}}^{1/\sqrt{3}} \left(\frac{x^4}{1-x^4}\right) \cos^{-1}\left(\frac{2x}{1+x^2}\right) dx$$

We know that $\sin^{-1}\left(\frac{2x}{1+x^2}\right) = 2\tan^{-1}x$

Get More Learning Materials Here :

Regional www.studentbro.in

Also
$$\sin^{-1} y + \cos^{-1} y = \frac{\pi}{2}$$

 \therefore We get $\frac{\pi}{2} - \cos^{-1} \left(\frac{2x}{1+x^2}\right) = 2 \tan^{-1} x$
 $\Rightarrow \cos^{-1} \left(\frac{2x}{1+x^2}\right) = \frac{\pi}{2} - 2 \tan^{-1} x$
 $\therefore I = \int_{-1/\sqrt{3}}^{1/\sqrt{3}} \left(\frac{x^4}{1-x^4}\right) \left[\frac{\pi}{2} - 2 \tan^{-1} x\right] dx$
 $= \frac{\pi}{2} \int_{-1/\sqrt{3}}^{1/\sqrt{3}} \frac{x^4}{1-x^4} dx - 2 \int_{-1/\sqrt{3}}^{1/\sqrt{3}} \frac{x^4 \tan^{-1} x}{1-x^4} dx$
 $= 2 \cdot \frac{\pi}{2} \int_{0}^{1/\sqrt{3}} \frac{x^4}{1-x^4} dx - 2 \times 0$
 $= [\text{Using } \int_{-a}^{a} f(x) dx = 2 \int_{0}^{a} f(x) dx \text{ if } f \text{ is even}]$
 $= 0 \text{ if } f \text{ is odd}$
 $= \pi \int_{0}^{1/\sqrt{3}} \frac{x^4}{1-x^4} dx$
 $\therefore I = -\pi \int_{0}^{1/\sqrt{3}} \frac{(1-x^4)-1}{1-x^4} dx$
 $= -\pi \int_{0}^{1/\sqrt{3}} 1 - \frac{1}{1-x^4} dx = -\pi \int_{0}^{1/\sqrt{3}} \left[1 - \frac{1}{2} \left(\frac{1}{1-x^2} + \frac{1}{1+x^2}\right)\right] dx$
 $= -\pi \left[x - \frac{1}{2} \left(\frac{1}{2} \log \left|\frac{1+x}{1+x}\right| + \tan^{-1} x\right)\right]_{0}^{1/\sqrt{3}}$
 $= -\pi \left[\frac{1}{\sqrt{3}} - \frac{1}{2} \left(\frac{1}{2} \log \left|\frac{1+1/\sqrt{3}}{1-1/\sqrt{3}}\right| - \tan^{-1} \frac{1}{\sqrt{3}}\right) - 0\right]$
 $= -\pi \left[\frac{1}{\sqrt{3}} - \frac{1}{4} \log \left(\frac{\sqrt{3}+1}{\sqrt{3}-1}\right) - \frac{\pi}{12}\right]$
 $= \pi \left[\frac{\pi}{12} + \frac{1}{4} \log(2 + \sqrt{3}) - \frac{\sqrt{3}}{3}\right]$

Q. 31. Consider a square with vertices at (1, 1), (-1, 1), (-1, -1) and (1, -1). Let S be the region consisting of all points inside the square which are nearer to the origin than to any edge. Sketch the region S and find its area. (1995 - 5



Marks)

Ans. $\frac{16\sqrt{2}-20}{3}$

Solution. Let us consider any point P (x, y) inside the square such that its distance from origin \leq its distance from any of the edges say AD

$$\therefore OP \le PM \text{ or } \sqrt{(x^2 + y^2)} < 1 - x$$
or $y^2 \le -2\left(x - \frac{1}{2}\right)$ (1)

Above represents all points within and on the parabola 1. If we consider the edges BC then OP < PN will imply

$$y^2 \le 2\left(x + \frac{1}{2}\right)$$
(2)

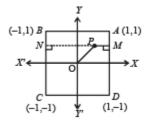
Similarly if we consider the edges AB and CD, we will have

$$x^{2} \leq -2\left(y - \frac{1}{2}\right)$$
(3)
 $x^{2} \leq 2\left(y + \frac{1}{2}\right)$ (4)

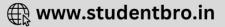
Hence S consists of the region bounded by four parabolas meeting the axes

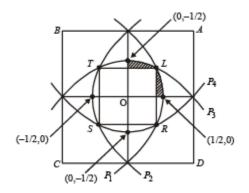
at
$$\left(\pm\frac{1}{2}, 0\right)$$
 and $\left(0, \pm\frac{1}{2}\right)$

The point L is intersection of P_1 and P_3 given by (1) and (3).









$$y^{2} - x^{2} = -2(x - y) = 2(y - x) 0$$

$$\therefore y - x = \therefore y = x \therefore x^{2} + 2x - 1 = 0 \Rightarrow (x + 1)^{2} = 2$$

$$\therefore x = \sqrt{2} - 1 \text{ as } x \text{ is +ve}$$

$$\therefore L \text{ is } (\sqrt{2} - 1, \sqrt{2} - 1)$$

$$\therefore \text{ Total area} = 4 \left[\text{square of side} (\sqrt{2} - 1) + 2 \int_{\sqrt{2} - 1}^{1/2} y dx \right]$$

$$= 4 \left[(\sqrt{2} - 1)^{2} + 2 \int_{\sqrt{2} - 1}^{1/2} \sqrt{(1 - 2x)} dx \right]$$

$$= 4 \left[3 - 2\sqrt{2} - \frac{2}{2} \cdot \frac{2}{3} \{ (1 - 2x)^{3/2} \}_{\sqrt{2} - 1}^{1/2} \right]$$

$$= 4 \left[3 - 2\sqrt{2} - \frac{2}{3} \{ 0 - (1 - 2\sqrt{2} + 2)^{3/2} \} \right]$$


$$= 4 \left[3 - 2\sqrt{2} + \frac{2}{3} (3 - 2\sqrt{2})^{3/2} \right]$$

$$= 4 (3 - 2\sqrt{2}) \left[1 + \frac{2}{3} \sqrt{(3 - 2\sqrt{2})} \right]$$

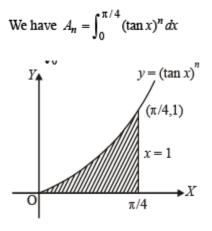
$$= 4 (3 - 2\sqrt{2}) \left[1 + \frac{2}{3} (\sqrt{2} - 1) \right]$$

$$= \frac{4}{3} (3 - 2\sqrt{2}) (1 + 2\sqrt{2}) = \frac{4}{3} \left[(4\sqrt{2} - 5) \right] = \frac{16\sqrt{2} - 20}{3}$$

Q. 32. Let A_n be the area bounded by the curve $y = (\tan x)n$ and the lines x = 0, y = 0 and $x = \pi/4$. Prove that for n > 2, $A_n + A_{n-2} = \frac{1}{n-1}$ and deduce $\frac{1}{2n+2} < A_n < \frac{1}{2n-2}$. (1996 - 3 Marks)



Solution.



Since $0 < tan \; x < 1,$ when $0 < x < \pi \; / 4$, we have

 $0 < (tan \; x)^{n\; +1} < (tanx)n$ for each $n \in N$

$$\Rightarrow \int_0^{\pi/4} (\tan x)^{n+1} dx < \int_0^{\pi/4} (\tan x)^n dx$$
$$\Rightarrow A_{n+1} < A_n$$

Now, for n > 2

$$\begin{aligned} A_n + A_{n+2} &= \int_0^{\pi/4} [(\tan x)^n + (\tan x)^{n+2}] dx \\ &= \int_0^{\pi/4} (\tan x)^n + (1 + \tan^2 x) dx \\ &= \int_0^{\pi/4} (\tan x)^n + (\sec^2 x) dx \\ &= \left[\frac{1}{(n+1)} (\tan x)^{n+1} \right]_0^{\pi/4} \end{aligned}$$
$$\begin{bmatrix} \because \int [f(x)]^n f'(x) dx = \frac{[f(x)]^{n+1}}{n+1} \end{bmatrix}$$
$$= \frac{1}{(n+1)} (1-0)$$






Since $A_{n+2} < A_{n+1} < A_n$ we get, $A_n + A_{n+2} < 2A_n$ $\Rightarrow \frac{1}{n+1} < 2A_n \Rightarrow \frac{1}{2n+2} < A_n \qquad \dots \dots \dots (1)$ Also for n > 2, $A_n + A_n < A_n + A_{n-2} = \frac{1}{n-1}$ $\Rightarrow 2A_n < \frac{1}{n-1}$ $\Rightarrow A_n < \frac{1}{2n-2} \qquad \dots \dots \dots \dots (2)$

Combining (1) and (2) we get

$$\frac{1}{2n+2} < A_n < \frac{1}{2n-2}$$
 Hence Proved.





Subjective Problems of Definite Integrals & Applications (Part - 3)

Q. 33. Determine the value of $\int_{-\pi}^{\pi} \frac{2x(1+\sin x)}{1+\cos^2 x} dx.$ (1997 - 5 Marks)

Ans. π^2

Solution.

$$\int_{-\pi}^{\pi} \frac{2x(1+\sin x)}{1+\cos^2 x} dx = I \quad (\text{say})$$

or $I = \int_{-\pi}^{\pi} \frac{2x}{1+\cos^2 x} dx + \int_{-\pi}^{\pi} \frac{2x\sin x}{1+\cos^2 x} dx$
 $I = 0 + 2\int_{0}^{\pi} \frac{2x\sin x}{1+\cos^2 x} dx \quad \left[\because \frac{2x}{1+\cos^2 x} \text{ is an odd function} \right]$

or
$$I = 4 \int_0^{\pi} \frac{x \sin x}{1 + \cos^2 x} dx$$
(1)

or
$$I = 4 \int_0^{\pi} \frac{(\pi - x)\sin(\pi - x)}{1 + \{\cos(\pi - x)\}^2} dx = 4 \int_0^{\pi} \frac{(\pi - x)\sin x}{1 + \cos^2 x} dx$$

or
$$I = 4\pi \int_0^{\pi} \frac{\sin x}{1 + \cos^2 x} dx - \int_0^{\pi} \frac{x \sin x}{1 + \cos^2 x} dx$$


or
$$I = 4\pi \int_0^{\pi} \frac{\sin x}{1 + \cos^2 x} dx - 1$$
 [from (1)]

or
$$2I = 4\pi \int_0^\pi \frac{\sin x}{1 + \cos^2 x} dx$$

Putting $\cos x = t$, $-\sin x dx = dt$

When $x \to 0, t \to 1$ and when $x \to p, t \to -1$





$$\Rightarrow I = 2\pi \int_{1}^{-1} \frac{-dt}{1+r^{2}} = 2\pi \int_{-1}^{1} \frac{dt}{1+t^{2}} = 4\pi \int_{0}^{1} \frac{dt}{1+t^{2}}$$
$$\Rightarrow I = 4\pi \left(\tan^{-1} t \right)_{0}^{1} = 4\pi \{ \tan^{-1}(1) - \tan^{-1}(0) \}$$
$$\Rightarrow I = 4\pi \left\{ \frac{\pi}{4} - 0 \right\} = \pi^{2}$$

Q. 34. Let $f(x) = Maximum \{x^2, (1 - x)^2, 2x(1 - x)\}$, where $0 \le x \le 1$. Determine the area of the region bounded by the curves y = f(x), x-axis, x = 0 and x = 1.

Ans. $\frac{17}{27}$ sq. units

Solution. We draw the graph of $y = x^2$, $y = (1-x)^2$ and y = 2x (1-x) in figure.

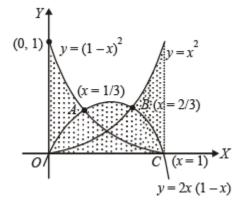
Let us find the point of intersection of $y = x^2$ and y = 2x (1-x)

The x – coordinate of the point of intersection satisfies the equation $x^2 = 2x (1-x)$, $\Rightarrow 3x^2 = 2x \Rightarrow 0$ or x = 2/3

$$\therefore$$
 At B, x = 2/3

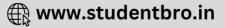
Similarly, we find the x coordinate of the points of intersection of $y = (1 - x)^2$ and y = 2x (1 - x) are x = 1/3 and x = 1

 \therefore At A, x = 1/3 and at C x = 1



From the figure it is clear that





$$f(x) = \begin{cases} (1-x)^2 & \text{for } 0 \le x \le 1/3 \\ 2x(1-x) & \text{for } 1/3 \le x \le 2/3 \\ x^2 & \text{for } 2/3 \le x \le 1 \end{cases}$$

The required area A is given by

$$A = \int_{0}^{1} f(x)dx$$


= $\int_{0}^{1/3} (1-x)^{2} dx + \int_{1/3}^{2/3} 2x(1-x)dx + \int_{2/3}^{1} x^{2} dx$
= $\left[-\frac{1}{3}(1-x)^{3} \right]_{0}^{1/3} + \left[x^{2} - \frac{2x^{2}}{3} \right]_{1/3}^{2/3} + \left[\frac{1}{3}x^{3} \right]_{2/3}^{1}$
= $-\frac{1}{3} \left(\frac{2}{3} \right)^{3} + \frac{1}{3} \left(\frac{2}{3} \right)^{2} - \frac{2}{3} \left(\frac{2}{3} \right)^{3} - \left(\frac{1}{3} \right)^{2} + \frac{2}{3} \left(\frac{1}{3} \right)^{3} + \frac{1}{3} (1) - \frac{1}{3} \left(\frac{2}{3} \right)^{3} = \frac{17}{27}$ sq. units
Q. 35. Prove that $\int_{0}^{1} \tan^{-1} \left(\frac{1}{1-x+x^{2}} \right) dx = 2 \int_{0}^{1} \tan^{-1} x dx$. Hence or otherwise, evaluate the integral $\int_{0}^{1} \tan^{-1} (1-x+x^{2}) dx$.

Ans. log 2

Solution.

$$\therefore I = \int_{0}^{1} y dx = \int_{0}^{1} \tan^{-1} x dx - \int_{0}^{1} \tan^{-1} (x-1) dx$$

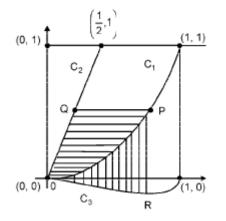
= $\int_{0}^{1} \tan^{-1} x dx - \int_{0}^{1} \tan^{-1} \{(1-x) - 1\}$
[$U \sin g \int_{0}^{a} f(x) dx = \int_{0}^{a} f(a-x) dx$]
= $\int_{0}^{1} \tan^{-1} x dx - \int_{0}^{1} (-\tan^{-1} x) dx = 2 \int_{0}^{1} \tan^{-1} x dx$ (Proved)
= $2 \left[x \tan^{-1} dx - \frac{1}{2} \log(1 + x^{2}) \right]_{0}^{1}$
= $\frac{\pi}{2} - \log 2$ (1)



Now,
$$\int_0^1 \tan^{-1}(1-x+x^2)dx$$

= $\int_0^1 \cot^{-1}\frac{1}{1-x+x^2}dx = \int_0^1 \left(\frac{\pi}{2} - \tan^{-1}\frac{1}{1-x+x^2}\right)dx$
= $\left[\frac{\pi}{2}x\right]_0^1 - I = \frac{\pi}{2} - \left(\frac{\pi}{2} - \log 2\right) = \log 2$ by (1)

Q. 36. Let C_1 and C_2 be the graphs of the functions $y = x^2$ and y = 2x, $0 \le x \le 1$ respectively. Let C_3 be the graph of a function y = f(x), $0 \le x \le 1$, f(0) = 0. For a point P on C_1 , let the lines through P, parallel to the axes, meet C_2 and C_3 at Q and R respectively (see figure.) If for every position of P (on C_1), the areas of the shaded regions OPQ and ORP are equal, determine the function f(x).



Ans. $f(x) = x^3 - x^2$

Solution. $f(x) = x^3 - x^2$

Let P be on C_1 , $y = x^2$ be (t, t^2)

 \therefore Ordinate of Q is also t².

Now Q lies on y = 2x, and y = t2

 $\therefore x = t^2/2$

 $\therefore Q\left(\frac{t^2}{2}, t^2\right)$

For point R, x = t and it is on y = f(x)

$$\therefore \text{ R is } [t, f(t)]$$
Area $OPQ = \int_{0}^{t^{2}} (x_{1} - x_{2}) dy = \int_{0}^{t^{2}} \left(\sqrt{y} - \frac{y}{2}\right) dy$

$$= \frac{2}{3}t^{3} - \frac{t^{4}}{4} \qquad \dots (1)$$
Area $OPR = \int_{0}^{t} y dx + \left| \int_{0}^{t} y dx \right|$

$$= \int_{0}^{t} x^{2} dx + \left| \int_{0}^{t} f(x) dx \right| = \frac{t^{3}}{3} + \left| \int_{0}^{t} f(x) dx \right|$$

Equating (1) and (2), we get,

 $\frac{t^3}{3} - \frac{t^4}{4} \left| \int_0^t f(x) dx \right|$

Differentiating both sides, we get,

$$t^{2} - t^{3} = -f(t)$$

$$\therefore f(t) = x^{3} - x^{2}.$$

Integrate
$$\int_{0}^{\pi} \frac{e^{\cos x}}{e^{\cos x} + e^{-\cos x}} dx.$$

Q. 37.

Ans. $\pi/2$


Solution.

$$I = \int_0^{\pi} \frac{e^{\cos x}}{e^{\cos x} + e^{-\cos x}} dx$$

$$\Rightarrow I = \int_0^{\pi} \frac{e^{\cos(\pi - x)}}{e^{\cos(\pi - x)} + e^{-\cos(\pi - x)}} \quad \Rightarrow I = \int_0^{\pi} \frac{e^{-\cos x}}{e^{-\cos x} + e^{\cos x}}$$

Adding, $2I = \int_0^{\pi} dx = \pi \quad \Rightarrow I = \pi/2$





 $f(x) = \begin{cases} 2x, & |x| \le 1 \\ x^2 + ax + b, & |x| > 1 \end{cases}$

Q. 38. Let **f**(**x**) be a continuous function given by

Ans. $\frac{257}{192}$ sq. units

Solution.

$$f(x) = \begin{cases} x^2 + ax + b; \ x < -1\\ 2x \qquad ; -1 \le x \le 1\\ x^2 + ax + b; \ x > 1 \end{cases}$$

 \therefore f (x) is continuous at x = -1 and x = 1

$$\therefore (-1)^2 + a(-1) + b = -2$$
 and $2 = (1)^2 + a \cdot 1 + b$ i.e. $a - b = 3$ and $a + b = 1$

On solving we get a = 2, b = -1

$$\therefore f(x) = \begin{cases} x^2 + 2x - 1; \ x < -1 \\ 2x \qquad ; -1 \le x \le 1 \\ x^2 + 2x - 1; \ x > 1 \end{cases}$$

Given curves are y = f(x), $x = -2y^2$ and 8x + 1 = 0

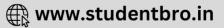
Solving $x = -2 y^2$, $y = x^2 + 2x - 1$ (x < -1) we get x = -2

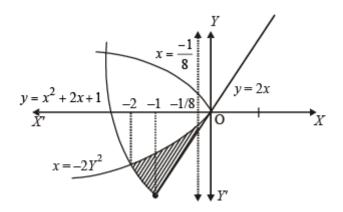
Also y = 2x, $x = -2 y^2$ meet at (0, 0)

$$y = 2x$$
 and $x = -1/8$ meet at $\left(-\frac{1}{8}, \frac{-1}{4}\right)$

The required area is the shaded region in the figure.







 \therefore Required area

NOTE THIS STEP :

$$= \int_{-2}^{-1} \left[\sqrt{\frac{-x}{2}} - (x^{2} + 2x - 1) \right] dx + \int_{-1}^{-1/8} \left[\sqrt{\frac{-x}{2}} - 2x \right] dx$$

$$= \left[\frac{1}{\sqrt{2}} \frac{2(-x)^{3/2}}{3} - \frac{x^{3}}{3} - x^{2} + x \right]_{-2}^{-1} + \left[\frac{1}{\sqrt{2}} \frac{2(-x)^{3/2}}{3} - x^{2} \right]_{-1}^{-1/8}$$

$$= \left(\frac{\sqrt{2}}{3} + \frac{1}{3} - 1 - 1 \right) - \left(\frac{4}{3} + \frac{8}{3} - 4 - 2 \right) + \left(\frac{\sqrt{2}}{3} \cdot \frac{1}{16\sqrt{2}} - \frac{1}{64} \right) - \left(\frac{\sqrt{2}}{3} - 1 \right)$$


$$= \left(\frac{\sqrt{2} - 5}{3} \right) - \left(\frac{4 + 8 - 18}{3} \right) + \left(\frac{4 - 3}{192} \right) - \left(\frac{\sqrt{2} - 3}{3} \right)$$

$$= \frac{257}{192} \text{ sq. units}$$
Q. 39. For x > 0, let
$$f(x) = \int_{e}^{x} \frac{\ln t}{1 + t} dt.$$
Find the function
$$f(x) + f\left(\frac{1}{x}\right) f(e) + f\left(\frac{1}{e}\right) = \frac{1}{2}.$$

Solution.

$$f(x) = \int_{1}^{x} \frac{\ln t}{1+t} dt \text{ for } x > 0 \text{ (given)}$$
Now $f\left(\frac{1}{x}\right) = \int_{1}^{1/x} \frac{\ln t}{1+t} dt$: Put $t = \frac{1}{u}$, so that

$$dt = -\frac{1}{u^{2}} du$$



Therefore
$$f\left(\frac{1}{x}\right) = \int_{1}^{x} \frac{\ln(1/u)}{1+\frac{1}{u}} \cdot \frac{(-1)}{u^{2}} du$$

 $= \int_{1}^{x} \frac{\ln u}{u(u+1)} du = \int_{1}^{x} \frac{\ln t}{t(t+1)} dt$
Now, $f(x) + f\left(\frac{1}{x}\right) = \int_{1}^{x} \frac{\ln t}{1+t} dt + \int_{1}^{x} \frac{\ln t}{t(1+t)} dt$
 $= \int_{1}^{x} \frac{(1+t)\ln t}{t(1+t)} dt = \int_{1}^{x} \frac{\ln t}{t} dt = \frac{1}{2} (\ln t)^{2}]_{1}^{x} = \frac{1}{2} (\ln x)^{2}$
Put $x = e$, hence $f(e) + f\left(\frac{1}{e}\right) = \frac{1}{2} (\ln e)^{2} = \frac{1}{2}$

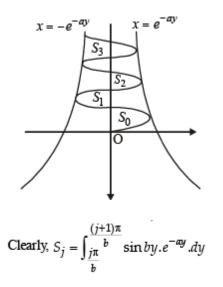
Hence Proved.

Q. 40. Let $b \neq 0$ and for j = 0, 1, 2, ..., n, let Sj be the area of the region bounded by the y-axis and the curve $xe^ay = \sin by$, $\frac{jr}{b} \le y \le \frac{(j+1)\pi}{b}$. Show that S₀, S₁, S₂, ..., S_n are in geometric progression. Also, find their sum for a = -1 and $b = \pi$.

Ans.
$$\frac{\pi(1+e)}{1+\pi^2} \left(\frac{e^{n+1}-1}{e-1} \right)$$

Solution. Given that $x = \sin by$. $e^{-ay} \Rightarrow -e - ay \le x \le e^{-ay}$

The figure is drawn taking a and b both +ve. The given curve oscillates between $x = e^{-ay}$ and $x = -e^{-ay}$



Integrating by parts, $I = \int \sin by e^{-ay} dy$

We get
$$I = -\frac{e^{-ay}}{a^2 + b^2} (a \sin by + b \cos by)$$

So, $S_j = \left| -\frac{1}{a^2 + b^2} \left[e^{-a} \frac{(j+1)\pi}{b} \{a \sin(j+1)\pi + b \cos(j+1)\pi - e^{\frac{-aj\pi}{b}} (a \sin j\pi + b \cos j\pi) \right] \right|$

$$\Rightarrow S_{j} = \left| -\frac{1}{a^{2} + b^{2}} \left[e^{-\frac{a}{b}(j+1)\pi} b(-1)^{j+1} - e^{-\frac{a}{b}j\pi} b(-1)^{j} \right] \right|$$

$$= \left| \frac{b \cdot (-1)^{j} e^{-\frac{a}{b} j \pi}}{a^{2} + b^{2}} \left(e^{-\frac{a}{b} \pi} + 1 \right) \right| = b \cdot \frac{e^{-\frac{a}{b} j \pi}}{a^{2} + b^{2}} \left(e^{-\frac{a}{b} \pi} + 1 \right)$$

Now,
$$\frac{S_j}{S_{j-1}} = \frac{e^{-\frac{a}{b}j\pi}}{e^{-\frac{a}{b}(j-1)\pi}} = e^{-\frac{a}{b}\pi} = \text{constant}$$

 $\Rightarrow S_o, S_1, S_2, \dots, S_j \text{ form a GP.}$

For
$$a = -1$$
 and $b = \pi$ $S_j = \frac{\pi e^j}{(1 + \pi^2)}(1 + e)$

$$\Rightarrow \sum_{j=0}^n S_j = \frac{\pi (1 + e)}{(1 + \pi^2)} \cdot \frac{(e^{(n+1)} - 1)}{(e - 1)}.$$

Q. 41. Find the area of the region bounded by the curves $y = x^2$, $y = |2 - x^2|$ and y = 2, which lies to the right of the line x = 1.

Ans.
$$\left(\frac{20}{3}-4\sqrt{2}\right)$$
 sq. units

Solution. The given curves are $y = x^2$ which is an upward parabola with vertex at (0, 0)





$$y = |2 - x^{2}|$$

or $y = \begin{cases} 2 - x^{2} \text{ if } -\sqrt{2} \le x \le \sqrt{2} \\ x^{2} - 2 \text{ if } x < -\sqrt{2} \text{ or } x > \sqrt{2} \end{cases}$

or
$$x^2 = -(y-2); -\sqrt{2} < x < \sqrt{2}$$
(2)

a downward parabola with vertex at (0, 2)

$$x^2 = y + 2; \ x < -\sqrt{2}, \ x > \sqrt{2}$$
(3)

An upward parabola with vertex at (0, -2)

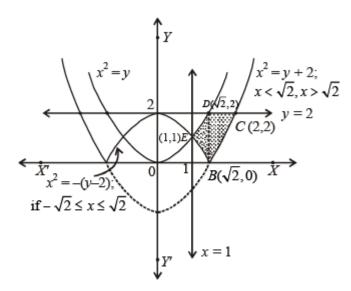
$$y = 2$$
(4)

A straight line parallel to x – axis

$$x = 1$$
(5)

A straight line parallel to y – axis

The graph of these curves is as follows.



 \therefore Required area = BCDEB

$$= -\frac{2}{3}\sqrt{2} + \frac{4}{3} + \frac{16}{3} - \frac{10\sqrt{2}}{3}$$

= $\frac{20 - 12\sqrt{2}}{3} = \left(\frac{20}{3} - 4\sqrt{2}\right)$ sq. units.

Q. 42. If f is an even function then prove that

$$\int_{0}^{\pi/2} f(\cos 2x) \cos x \, dx = \sqrt{2} \int_{0}^{\pi/4} f(\sin 2x) \cos x \, dx$$

Solution. Given that f(x) is an even function, then to prove

$$\int_{0}^{\pi/2} f(\cos 2x) \cos x \, dx = \sqrt{2} \int_{0}^{\pi/4} f(\sin 2x) \cos x \, dx$$

Let $I = \int_{0}^{\pi/2} f(\cos 2x) \cos x \, dx$ (1)

$$= \int_{0}^{\pi/2} f\left[\cos 2\left(\frac{\pi}{2} - x\right)\right] \cos\left(\frac{\pi}{2} - x\right) \, dx$$

$$\left[\text{Using} \int_{0}^{a} f(x) \, dx = \int_{0}^{a} f(a - x) \, dx \right]$$

$$= \int_{0}^{\pi/2} f(-\cos 2x) \sin x \, dx$$

$$I = \int_{0}^{\pi/2} f(\cos 2x) \sin x \, dx$$
(2)

[As f is an even function] Adding two values of I in (1) and (2) we get





$$2I = \int_0^{\pi/2} f(\cos 2x)(\sin x + \cos x)dx$$

$$\Rightarrow I = \frac{\sqrt{2}}{2} \int_0^{\pi/2} f(\cos 2x) \left[\frac{1}{\sqrt{2}}\sin x + \frac{1}{\sqrt{2}}\cos x\right]dx$$

$$I = \frac{\sqrt{2}}{2} \int_0^{\pi/2} f(\cos 2x)\cos(x - \pi/4)dx$$

Let $x - \pi/4 = t$ so that dx = dt

as $x \to 0, \, t \to -\pi$ /4 and as $x \to \pi/4, \, t \to \pi/2\text{-}\pi/4 = \pi/4$

$$: I = \frac{1}{\sqrt{2}} \int_{-\pi/4}^{\pi/4} f[\cos 2(t + \pi/4)] \cos t \, dx$$
$$= \frac{1}{\sqrt{2}} \int_{-\pi/4}^{\pi/4} f[-\sin 2t] \cos t \, dt$$
$$= \frac{1}{\sqrt{2}} \int_{-\pi/4}^{\pi/4} f(\sin 2t) \cos t \, dt$$
$$= \frac{2}{\sqrt{2}} \int_{0}^{\pi/4} f(\sin 2t) \cos t \, dt$$
$$= \sqrt{2} \int_{0}^{\pi/4} f(\sin 2x) \cos x \, dx$$

R.H.S. Hence proved.

Q. 43. If
$$y(x) = \int_{\pi^2/16}^{x^2} \frac{\cos x \cos \sqrt{\theta}}{1 + \sin^2 \sqrt{\theta}} d\theta$$
, then find $\frac{dy}{dx}$ at $x = \pi$

Ans. 2π

Solution. We have,

$$y(x) = \int_{\pi^2/16}^{x^2} \frac{\cos x \cos \sqrt{\theta}}{1 + \sin^2 \sqrt{\theta}} d\theta$$
$$= \cos x \int_{\pi^2/16}^{x^2} \frac{\cos \sqrt{\theta}}{1 + \sin^2 \sqrt{\theta}} d\theta$$

[$\because \cos x$ is independent of θ]



$$\Rightarrow \frac{dy}{dx} = -\sin x \int_{\pi^2/16}^{x^2} \left[\frac{\cos \sqrt{\theta}}{1 + \sin^2 \sqrt{\theta}} \right] d\theta + \cos x \frac{d}{dx} \left[\int_{\pi^2/16}^{x^2} \frac{\cos \sqrt{\theta}}{1 + \sin^2 \sqrt{\theta}} d\theta \right]$$
$$= -\sin x \int_{\pi^2}^{x^2} \frac{\cos \sqrt{\theta}}{1 + \sin^2 \sqrt{\theta}} d\theta + \cos x \left[\int_{\pi^2/16}^{x^2} \frac{\cos x}{1 + \sin^2 x} \cdot 2x - 0 \right] \text{ (Using Leibnitz thm.)}$$
$$\Rightarrow \frac{dy}{dx} \Big|_{x=\pi} = -\sin x \int_{\pi^2/16}^{x^2} \frac{\cos \sqrt{\theta}}{1 + \sin^2 \sqrt{\theta}} d\theta + \frac{(\cos^2 \pi) \cdot 2\pi}{1 + \sin^2 \pi}$$
$$= 0 + 2\pi = 2\pi$$
$$\int_{-\pi/3}^{\pi/3} \frac{\pi + 4x^3}{2 - \cos \left(|x| + \frac{\pi}{3}\right)} dx$$
Q. 44. Find the value of

Ans. $\frac{4\pi}{\sqrt{3}} \left[\tan^{-1} 3 - \frac{\pi}{4} \right]$

Solution.

Let
$$I = \int_{-\pi/3}^{\pi/3} \frac{\pi + 4x^3}{2 - \cos\left(|x| + \frac{\pi}{3}\right)} dx$$

= $\int_{-\pi/3}^{\pi/3} \frac{\pi}{2 - \cos\left(|x| + \frac{\pi}{3}\right)} dx + \int_{-\pi/3}^{\pi/3} \frac{4x^3}{2 - \cos\left(|x| + \frac{\pi}{3}\right)} dx$

The second integral becomes zero integrand being an odd function of x.

$$=2\pi\int_0^{\pi/3}\frac{dx}{2-\cos\left(x+\frac{\pi}{3}\right)}$$

{using the prop. of even function and also |x| = x for $0 \le x \le \pi/3$ }

Let
$$x + \pi/3 = y \Rightarrow dx = dy$$

also as $x \to 0, y \to \pi\,/3$ as $x \to \pi\,/3$, $y \to 2\pi\,/3$

 \therefore The given integral becomes

$$= 2\pi \int_{\pi/3}^{2\pi/3} \frac{dy}{2 - \cos y} = 2\pi \int_{\pi/3}^{2\pi/3} \frac{dy}{2 - \frac{1 - \tan^2 y/2}{1 + \tan^2 y/2}}$$

$$= 2\pi \int_{\pi/3}^{2\pi/3} \frac{\sec^2 y/2}{3\tan^2 y/2 + 1} dy$$

$$= \frac{2\pi}{3} \int_{\pi/3}^{2\pi/3} \frac{\sec^2 y/2}{\tan^2 y/2 + (1/\sqrt{3})^2} dy$$

$$= \frac{4\pi\sqrt{3}}{3} \Big[\tan^{-1}(\sqrt{3}\tan y/\sqrt{2}) \Big]_{\pi/3}^{2\pi/3}$$

$$= \frac{4\pi}{3} \Big[\tan^{-1}3 - \tan^{-1}1 \Big] = \frac{4\pi}{\sqrt{3}} \Big[\tan^{-1}3 - \pi/4 \Big]$$

Q. 45. Evaluate
$$\int_{0}^{\pi} e^{|\cos x|} \left(2\sin\left(\frac{1}{2}\cos x\right) + 3\cos\left(\frac{1}{2}\cos x\right) \right) \sin x \, dx$$

Ans.
$$\frac{\frac{24}{5}}{\left[e\cos\left(\frac{1}{2}\right) + \frac{1}{2}e\sin\left(\frac{1}{2}\right) - 1\right]}$$

Solution. Let

$$I = \int_0^{\pi} e^{|\cos x|} \left[2\sin\left(\frac{1}{2}\cos x\right) + 3\cos\left(\frac{1}{2}\cos x\right) \right] \sin x \, dx$$
$$= \int_0^{\pi} e^{|\cos x|} 2\sin\left(\frac{1}{2}\cos x\right) \sin x \, dx + \int_0^{\pi} e^{|\cos x|} 3\cos\left(\frac{1}{2}\cos x\right) \sin x \, dx$$

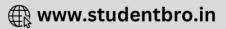
$$= I_1 + I_2$$

Now using the property that

$$\int_{0}^{2a} f(x)dx = 2\int_{0}^{a} f(x)dx \text{ if } f(2a-x) = f(x)$$

= 0 if $f(2a-x) = -f(x)$
We get, $I_1 = 0$
and $I_2 = 2\int_{0}^{\pi/2} e^{|\cos x|} 3\cos\left(\frac{1}{2}\cos x\right)\sin x \, dx$
= $6\int_{0}^{\pi/2} e^{\cos x} \cos\left(\frac{1}{2}\cos x\right)\sin x \, dx$
Put $\cos x = t \Rightarrow -\sin x \, dx = dt$,
 $\therefore \quad I_2 = 6\int_{0}^{1} e^t \cos t/2 \, dt$





Integrating by parts, we get

$$\begin{split} &I_2 = 6[(e^t \cos t/2)_0^1 + \frac{1}{2} \int_0^1 e^t \sin t/2 \, dt] \\ &= 6\left\{e\cos(1/2) - 1 + \frac{1}{2} \left\{(e^t \sin t/2)_0^1 - \frac{1}{2} \int_0^1 e^t \cos t/2 \, dt\right\} \\ &I_2 = 6\left[e\cos\left(\frac{1}{2}\right) - 1 + \frac{1}{2} \left\{e\sin\left(\frac{1}{2}\right) - \frac{1}{2} \cdot \frac{1}{6} I_2\right\}\right] \\ &I_2 = 6\left[e\cos(1/2) - 1 + \frac{1}{2}(e\sin t/2) - \frac{1}{24} I_2\right] \\ &I_2 + \frac{1}{4} I_2 = 6\left[e\cos(1/2) + \frac{1}{2}e\sin(1/2) - 1\right] \\ &= \frac{5I_2}{4} = 6\left[e\cos(1/2) + \frac{1}{2}e\sin(1/2) - 1\right] \\ &\Rightarrow I_2 = \frac{24}{5}\left[e\cos(1/2) + \frac{1}{2}e\sin\left(\frac{1}{2}\right) - 1\right] \end{split}$$

Q. 46. Find the area bounded by the curves $x^2 = y$, $x^2 = -y$ and $y^2 = 4x - 3$.

Ans.
$$\frac{1}{3}$$
 sq. units

Solution. The given curves are, $x^2 = y$ (i)

$$x^{2} = -y$$
(ii)
 $y^{2} = 4 x - 3$ (iii)

Clearly point of intersection of (i) and (ii) is (0, 0). For point of intersection of (i) and


(iii), solving them as follows

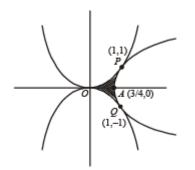
$$x^4 - 4x + 3 = 0 (x - 1)(x^3 + x^2 + x - 3) = 0$$

 $|or (x - 1)2 (x2 + 2x + 3) = 0; \Rightarrow x = 1 and then y = 1$

 \therefore Req. point is (1, 1). Similarly point of intersection of (ii) and (iii) is (1, -1). The graph of three curves is as follows:







We also observe that at x = 1 and y = 1

dy

 $\frac{dx}{dx}$ for (i) and (iii) is same and hence the two curves touch each other at (1, 1). Same is the case with (ii) and (iii) at (1, -1).

Required area = Shaded region in figure = 2 (Ar OPA)

$$= 2\left[\int_{0}^{1} x^{2} dx - \int_{3/4}^{1} \sqrt{4x - 3} dx\right]$$
$$= 2\left[\left(\frac{x^{3}}{3}\right)_{0}^{1} - \left(\frac{2(4x - 3)^{3/2}}{4 \times 3}\right)_{3/4}^{1}\right] = 2\left[\frac{1}{3} - \frac{1}{6}\right]$$
$$= 2 \times \frac{1}{6} = \frac{1}{3} \text{ sq. units}$$

Q. 47. f(x) is a differentiable function and g(x) is a double differentiable function such that $|f(x)| \le 1$ and f'(x) = g(x). If $f^2(0) + g^2(0) = 9$. Prove that there exists some $c \in (-3, 3)$ such that g(c).g''(c) < 0.

Solution. Given that f(x) is a differentiable function such that f'(x) = g(x), then

$$\int_{0}^{3} g(x) dx = \int_{0}^{3} f'(x) dx = [f(x)]_{0}^{3} = f(3) - f(0)$$

But $|f(x)| < 1 \implies -1 < f(x) < 1, \neq x \in \mathbb{R}$
 $\therefore \quad f(3) = f(0) \in (-1, 1)$

Similarly



$$\int_{-3}^{0} g(x)dx = \int_{-3}^{0} f'(x)dx = [f(0) - f(3)] \in (-2, 2)$$

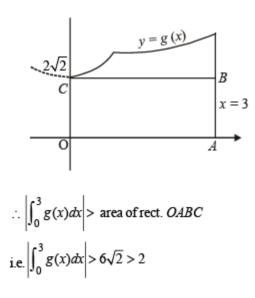
Also given $[f(0)]^{2} + [g(0)]^{2} = 9$
 $\Rightarrow [g(0)]^{2} = 9 - [f(0)]^{2}$
 $\Rightarrow |g(0)|^{2} > 9 - 1 \qquad [\because |f(x)| < 1]$
 $\Rightarrow |g(0)| > 2\sqrt{2} \Rightarrow g(0) > 2\sqrt{2} \text{ or } g(0) < -2\sqrt{2}$

First let us consider g (0) > $2\sqrt{2}$

Let us suppose that g'' (x) be positive for all $x \in (-3, 3)$.

Then g'' $(x) > 0 \Rightarrow$ the curve y = g(x) is open upwards.

Now one of the two situations are possible. (i) g(x) is increasing



a contradiction as $\int_0^1 g(x)dx \in (-2, 2)$

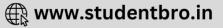
∴ at least at one of the point $c \in (-3,3)$, g'' (x) < 0.

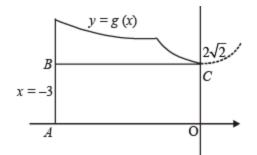
But g(x) > 0 on (-3, 3)

Hence g(x) g''(x) < 0 at some $x \in (-3, 3)$.

(ii) g (x) is decreasing







$$\left| \int_{-3}^{0} g(x) dx \right| > \text{ area of rect. } OABC$$

i.e. $\left| \int_{-3}^{0} g(x) dx \right| > 3.2\sqrt{2} = 6\sqrt{2} > 2$

a contradiction as $\int_{-3}^{0} g(x) dx \in (-2,2)$

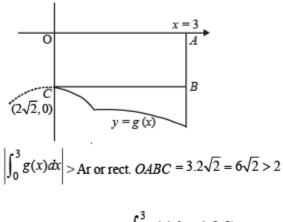
∴ at least at one of point $c \in (-3, 3)$ g "(x) should be – ve. But g(x) > 0 on (-3, 3).

Hence g (x) g'' (x) < 0 at some $x \in (-3, 3)$.

Secondly let us consider g (0) < $2\sqrt{2}$.

Let us suppose that g''(x) be – ve on (– 3, 3). then $g''(x) < 0 \Rightarrow$ the curve y = g(x) is open downward.

Again one of the two situations are possible (i) g (x) is decreasing then



a contradiction as $\int_0^3 g(x)dx \in (-2,2)$

: At least at one of the point $c \in (-3, 3)$, g'' (x) is + ve. But g (x) < 0 on (-3, 3).

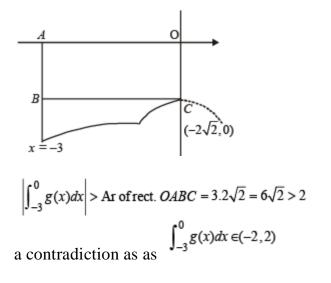
CLICK HERE

≫

🕀 www.studentbro.in

Hence g(x) g''(x) < 0 for some $x \in (-3, 3)$.

(ii) g (x) is increasing then



: At least at one of the point $c \in (-3, 3)$ g'' (x) is + ve.

But g(x) < 0 on (-3, 3).

Hence g (x) g'' (x) < 0 for some $x \in (-3,3)$.

Combining all the cases, discussed above, we can conclude that at least at one point in (-3, 3), g (x) g''(x) < 0.

If
$$\begin{bmatrix} 4a^2 & 4a & 1\\ 4b^2 & 4b & 1\\ 4c^2 & 4c & 1 \end{bmatrix} \begin{bmatrix} f(-1)\\ f(1)\\ f(2) \end{bmatrix} = \begin{bmatrix} 3a^2 + 3a\\ 3b^2 + 3b\\ 3c^2 + 3c \end{bmatrix}$$
, $f(x)$ is a quadratic function and its maximum value occurs at a point V. A is a point of intersection of $y = f(x)$ with x-axis and point B is such that chord AB subtends a right angle at V. Find the area enclosed by $f(x)$ and chord AB.

Ans.
$$\frac{125}{3}$$
 sq. units



We have,
$$\begin{bmatrix} 4a^2 & 4a & 1\\ 4b^2 & 4b & 1\\ 4c^2 & 4c & 1 \end{bmatrix} \begin{bmatrix} f(-1)\\ f(1)\\ f(2) \end{bmatrix} = \begin{bmatrix} 3a^2 + 3a\\ 3b^2 + 3b\\ 3c^2 + 3c \end{bmatrix}$$

Solution

 \Rightarrow 4a² f (-1) + 4af(1) + f (2) = 3a² + 3a

 $4b^2 f(-1) + 4bf(1) + f(2) = 3b^2 + 3a$

$$4c^{2} f(-1) + 4cf(1) + f(2) = 3c^{2}+3c$$

Consider the equation

 $4 x^{2} f(-1) + 4 x f(1) + f(2) = 3x^{2}+3x \text{ or}$

 $[4 f (-1) - 3]x^2 + [4 f (1) - 3]x + f (2) = 0$

Then clearly this eqn. is satisfied by x = a,b,c

A quadratic eqn. satisfied by more than two values of x means it is an identity and hence

$$\begin{array}{ll} 4f(-1) - 3 = 0 \implies & f(-1) = 3/4 \\ 4f(1) - 3 = 0 & f(1) = 3/4 \\ f(2) = 0 & f(2) = 0 \end{array}$$

Let $f(x) = px^2 + qx + r [f(x) being a quadratic eqn.]$

$$f(-1) = \frac{3}{4} \implies p - q + r = \frac{3}{4}$$

$$f(1) = \frac{3}{4} \implies p + q + r = \frac{3}{4}$$

$$f(2) = 0 \implies 4p + 2q + r = 0$$
Solving the above we get
$$q = 0, \ p = -\frac{1}{4},$$

Solving the above we get

$$\therefore \quad f(x) = -\frac{1}{4}x^2 + 1$$

It's maximum value occur at f' (x) = 0 i.e., x = 0 then f (x) = 1, \therefore V (0, 1)

r = 1

Let A (-2, 0) be the point where curve meet x –axis.

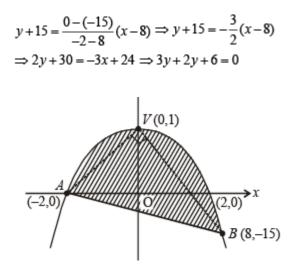
Let *B* be the point
$$\left(h \cdot \frac{4-h^2}{4}\right)$$

As $\angle AVB = 90^\circ$, $m_{AV} \times m_{BV} = -1$
 $\Rightarrow \left(\frac{0-1}{-2-1}\right) \times \left(\frac{4-h^2}{4}-1}{h-0}\right) = -1$

$$\Rightarrow \frac{1}{2} \times \left(\frac{-h}{4}\right) = -1 \Rightarrow h = 8$$


$$\therefore B(8, -15)$$

Equation of chord AB is

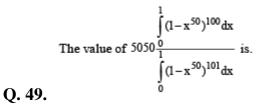


Required area is the area of shaded region given by

$$= \int_{-2}^{2} \left(-\frac{x^{2}}{4} + 1 \right) dx + \int_{-2}^{8} \left\{ -\left(\frac{-6-3x}{2} \right) \right\} dx - \int_{2}^{8} \left\{ -\left(-\frac{x^{2}}{4} + 1 \right) \right\} dx$$
$$= 2 \int_{0}^{2} \left(-\frac{x^{2}}{4} + 1 \right) dx + \frac{1}{2} \int_{-2}^{8} (6+3x) dx + \frac{1}{4} \int_{2}^{8} (-x^{2}+4) dx$$
$$= 2 \left[\left(\frac{-x^{3}}{12} + x \right)_{0}^{2} \right] + \frac{1}{2} \left[6x + \frac{3x^{2}}{2} \right]_{-2}^{8} + \frac{1}{4} \left[\frac{-x^{3}}{3} + 4x \right]_{2}^{8}$$
$$= 2 \left[\frac{-8}{12} + 2 \right] + \frac{1}{2} \left[(48+3\times32) - (-12+6) \right] + \left[\frac{1}{4} \left(\frac{-512}{3} + 32 \right) - \left(\frac{-8}{3} + 8 \right) \right]$$




$$= 2\left[\frac{4}{3}\right] + \frac{1}{2}[150] + \frac{1}{4}\left[\frac{-432}{3}\right] = \frac{125}{3}$$
 sq. units.



Solution.

Let
$$I = \int_0^1 (1 - x^{50})^{100} dx$$
 and $I' = \int_0^1 (1 - x^{50})^{101} dx$
Then, $I' = \int_0^1 1 \cdot (1 - x^{50})^{101} dx$
 $= \left[x(1 - x^{50})^{101} \right]_0^1 + 101 \int_0^1 50x^{50} (1 - x^{50})^{100} dx$
 $= + 5050 \int_0^1 x^{50} (1 - x^{50})^{100} dx$
 $-I' = +5050 \int_0^1 -x^{50} (1 - x^{50})^{100} dx$
 $\Rightarrow 5050 I - I' = 5050 \int_0^1 (1 - x^{50})^{100} dx$
 $+5050 \int_0^1 \left[-x^{50} (1 - x^{50})^{100} \right] dx$
 $\Rightarrow 5050 \int_0^1 (1 - x^{50})^{101} dx = 5050 I'$
 $\Rightarrow 5050 I = 5051 I' \Rightarrow 5050 \frac{I}{I'} = 5051$





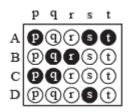
Match the following Question of Definite Integrals & Applications

Match the Following

DIRECTIONS (Q. 1 and 2) : Each question contains statements given in two columns, which have to be matched. The statements in Column-I are labelled A, B, C and D, while the statements in Column II are labelled p, q, r, s and t. Any given statement in Column-I can have correct matching with ONE OR MORE statement(s) in Column-II.

The appropriate bubbles corresponding to the answers to these questions have to be darkened as illustrated in the following example :

If the correct matches are A-p, s and t; B-q and r; C-p and q; and D-s then the correct darkening of bubbles will look like the given.



Q. 1. Column I

Column II

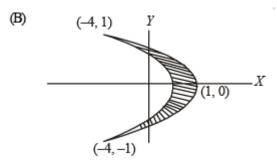
 $\int_{0}^{\pi/2} (\sin x)^{\cos x} (\cos x \cot x - \log(\sin x)^{\sin x}) dx$ (A) (p) 1 (B) Area bounded by $-4y^2 = x$ and $x - 1 = -5y^2$ (q) 0 (C) Cosine of the angle of intersection of curves y = 3x - 1log x and y = xx - 1 is (r) 6 ln 2 (D) Let $\frac{dy}{dx} = \frac{6}{x+y}$ where y(0) = 0 then value of y when x + y = 6 is (s) 4/3

Solution.

(A) $\int_0^{\pi/2} (\sin x)^{\cos x} (\cos x \cot x - \log(\sin x)^{\sin x}) dx$

$$= \int_0^1 du \text{ where } (\sin x)^{\cos x} = u = 1$$

(A) \rightarrow (p)



Solving $y^2 = -\frac{1}{4}x$ and $y^2 = -\frac{1}{5}(x-1)$, we get intersection points as (-4, +1)

∴ Required area

$$= \int_{-1}^{1} [(1-5y^{2}) + 4y^{2}] dy = 2 \int_{0}^{1} (1-y^{2}) dy = \frac{4}{3}$$
(B)→(s)

(C) By inspection, the point of intersection of two curves $y = 3x-1 \log x$ and $y = x^x - 1$ is (1, 0)

For first curve
$$\frac{dy}{dx} = \frac{3^{x-1}}{x} + 3^{x-1} \log 3 \log x$$


$$\Rightarrow \left(\frac{dy}{dx}\right)_{(1,0)} = 1 = m_1$$

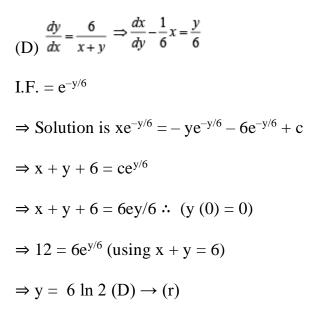
For second curve
$$\frac{dy}{dx} = x^x (1 + \log x)$$

 $\Rightarrow \left(\frac{dy}{dx}\right)_{(1,0)} = 1 = m_2$

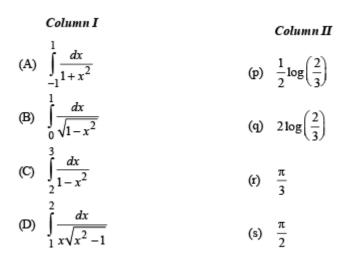
 $: m_1 = m_2 \Rightarrow$ Two curves touch each other

- \Rightarrow Angle between them is 0°
- $\therefore \cos \theta = 1$,
- (C) $\mathbb{R} \rightarrow (p)$





Q. 2. Match the integrals in Column I with the values in Column II and indicate your answer by darkening the appropriate bubbles in the 4×4 matrix given in the ORS.



Ans. (A) - s ; (B) -s ; (C) - p ; (D) - r

Solution.

(A)
$$\int_{-1}^{1} \frac{dx}{1+x^2} = [\tan^{-1} x]_{-1}^{1} = \tan^{-1}(1) - \tan^{-1}(-1)$$
$$= \frac{\pi}{4} - \left(-\frac{\pi}{4}\right) = \frac{2\pi}{4} = \frac{\pi}{2}$$
(B)
$$\int_{0}^{1} \frac{dx}{\sqrt{1-x^2}} = \left[\sin^{-1} x\right]_{0}^{1} = \sin^{-1}(1) - \sin^{-1}(0)$$

$$= \frac{\pi}{2} - 0 = \frac{\pi}{2}$$
(C) $\int_{2}^{3} \frac{dx}{1 - x^{2}} = \left[\frac{1}{2}\log\left|\frac{1 + x}{1 - x}\right|\right]_{2}^{3} = \frac{1}{2}[\log 2 - \log 3]$

$$= \frac{1}{2}\log 2/3$$
(D) $\int_{1}^{2} \frac{dx}{x\sqrt{x^{2} - 1}} = \left[\sec^{-1}x\right]_{1}^{2} = \sec^{-1}2 - \sec^{-1}1$

$$= \frac{\pi}{3} - 0 = \frac{\pi}{3}$$

Q. 3. DIRECTIONS (Q. 3) : Following question has matching lists. The codes for the list have choices (a), (b), (c) and (d) out of which ONLY ONE is correct.

2.2

0

🕀 www.studentbro.in

List - IList - IIP. The number of polynomials f(x)1.8with non-negative integer coefficients1.8of degree ≤ 2 , satisfying f(0) = 0 and

 $\int_0^1 f(x) dx = 1, \text{ is }$

Q. The number of points in the interval $\left[-\sqrt{13},\sqrt{13}\right]$ at which f (x) = sin(x2) + cos(x2) attains its maximum value, is

R.
$$\int_{-2}^{2} \frac{3x^{2}}{(1+e^{x})} dx \text{ equals}$$
R.
$$\int_{-\frac{1}{2}}^{\frac{1}{2}} \cos 2x \log \left(\frac{1+x}{1-x}\right) dx$$

$$\int_{-\frac{1}{2}}^{\frac{1}{2}} \cos 2x \log \left(\frac{1+x}{1-x}\right) dx$$

$$\int_{0}^{\frac{1}{2}} \cos 2x \log \left(\frac{1+x}{1-x}\right) dx$$
S. 4. (
(a) 3 2 4 1 (b) 2 3 4 1
(c) 3 2 1 4 (d) 2 3 1 4
(c) 3 2 1 4 (d) 2 3 1 4
(c) 3 2 1 4 (d) 2 3 1 4
(c) 3 2 1 4 (d) 2 3 1 4
(c) 3 2 1 4 (d) 2 3 1 4
(c) 3 2 1 4 (d) 2 3 1 4
(c) 3 2 1 4 (d) 2 3 1 4
(c) 3 2 1 4 (d) 2 3 1 4
(c) 3 2 1 4 (d) 2 3 1 4
(c) 3 2 1
(c) 3 2 1 4
(c) 3 2 1
(c) 3 2 1
(c) 3 2 1
(c) 3 2
(c) 3 2
(c) 3 2
(c) 3
(c) 3
(c) 3 2
(c) 3
(

CLICK HERE

≫

Ans. (d)

Solution. P(2) Let $f(x) = ax^2 + bx + c$

where a, b, $c \ge 0$ and a, b, c are integers.

$$\Rightarrow f(0) = 0 \Rightarrow c = 0$$

$$\Rightarrow f(x) = ax^{2} + bx$$

Also $\int_{0}^{1} f(x) dx = 1$
$$\Rightarrow \left[\frac{ax^{3}}{3} + \frac{bx^{2}}{2}\right]_{0}^{1} = 1 \Rightarrow \frac{a}{3} + \frac{b}{2} = 1 \Rightarrow 2a + 3b = 6$$

Q: a and b are integers

a = 0 and b = 2

or a = 3 and b = 0

 \therefore There are only 2 solutions.


$$Q(3) f(x) = \sin x^{2} + \cos x^{2}$$

$$f(x) \text{ is max. } \sqrt{2} \text{ at } x^{2} = \frac{\pi}{4} \text{ or } \frac{9\pi}{4}$$

$$\Rightarrow x = \pm \frac{\sqrt{\pi}}{2} \text{ or } \pm \frac{3\sqrt{\pi}}{2} \in \left[-\sqrt{13}, \sqrt{13}\right]$$

 \therefore There are four points.

$$R(1) I = \int_{-2}^{2} \frac{3x^2}{1+e^x} dx = \int_{-2}^{2} \frac{3x^2}{1+e^{-x}} dx$$
$$\left[\text{Using} \int_{a}^{b} f(x) dx = \int_{a}^{b} f(a+b-x) dx \right]$$



$$= \int_{-2}^{2} \frac{3x^{2}e^{x}}{1+e^{x}} dx$$

$$2I = \int_{-2}^{2} \frac{3x^{2}(1+e^{x})}{1+e^{x}} dx = \int_{-2}^{2} 3x^{2} dx$$

$$2I = (x^{3})_{-2}^{2} = 8 - (-8) = 16 \implies I = 8$$

$$S(4) = \int_{-1/2}^{1/2} \cos 2x \log\left(\frac{1+x}{1-x}\right) dx$$

$$\int_{0}^{1/2} \cos 2x \log\left(\frac{1+x}{1-x}\right) dx$$

 \therefore Numerator = 0, function being odd.

Hence option (d) is correct sequence.





Integer Value of Definite Integrals & Applications of Integrals

Q. 1. Let f: $R \rightarrow R$ be a continuous function which satisfies (2009) $f(x) = \int_{-\infty}^{x} f(t) dt.$ Then the value of f (ln 5) is (2009)

Ans. 0

Solution.

Given that $f(x) = \int_0^x f(t) dt$

Clearly f(0) = 0. Also $f'(x) = f(x) \Rightarrow \frac{f'(x)}{f(x)} = 1$

Integrating both sides with respect to x, we get

$$\int \frac{f'(x)}{f(x)} dx = \int 1 dx$$

$$\Rightarrow \ln f(x) = x + \ln C \Rightarrow f(x) = Ce^{x}$$

Now $f(0) = 0 \Rightarrow Ce^{x} = 0 \Rightarrow C = 0$

$$\therefore \quad f(x) = 0 \forall x \Rightarrow \qquad f(\ln 5) = 0$$

Q. 2. For any real number x, let [x] denote the largest integer less than or equal to x. Let f be a real valued function defined on the interval [-10, 10] by

$$f(x) = \begin{cases} x - [x] & \text{if}[x] \text{is odd,} \\ 1 + [x] - x & \text{if}[x] \text{is even} \end{cases}$$


Then the value of
$$\frac{\pi^2}{10} \int_{-10}^{10} f(x) \cos \pi x \, dx$$

Ans. 4

Solution.

Get More Learning Materials Here :

CLICK HERE ≫

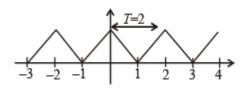


(2010)

is

Given function is $f(x) = \begin{cases} x - [x] & \text{if } [x] \text{ is odd} \\ 1 + [x] - x \text{ if } [x] \text{ is even} \end{cases}$

The graph of this function is as below



Clearly f(x) is periodic with period 2

Also $\cos \pi x$ is periodic with period 2

 \therefore f (x) cos π x is periodic with period 2

$$\therefore I = \frac{\pi^2}{10} \int_{-10}^{10} f(x) \cos \pi x \, dx$$

= $\frac{\pi^2}{10} \times 10 \int_0^2 f(x) \cos \pi x \, dx$
= $\pi^2 \left[\int_0^1 (1-x) \cos \pi x \, dx + \int_1^2 (x-1) \cos \pi x \, dx \right]$
= $\pi^2 \left[\left\{ (1-x) \frac{\sin \pi x}{\pi} \Big|_0^1 + \int_0^1 \frac{\sin \pi x}{\pi} \, dx \right\} + \left\{ (x-1) \frac{\sin \pi x}{\pi} \Big|_1^2 - \int_1^2 \frac{\sin \pi x}{\pi} \, dx \right\} \right]$
= $\pi^2 \left[\left(-\frac{1}{\pi^2} \cos \pi x \right) \Big|_0^1 - \left(-\frac{1}{\pi^2} \cos \pi x \right)^2 \right]$
= $\left[(-\cos \pi + \cos 0) - (-\cos 2\pi + \cos \pi) \right] = [2+2] = 4$

The value of $\int_{0}^{1} 4x^{3} \left\{ \frac{d^{2}}{dx^{2}} \left(1 - x^{2} \right)^{5} \right\} dx$ is

Q. 3.

(JEE Adv. 2014)

Ans. 2

Solution.

$$\int_{0}^{1} 4x^{3} \left[\frac{d^{2}}{dx^{2}} (1 - x^{2})^{5} \right] dx$$

$$= 4x^{3} \left[\frac{d}{dx} (1 - x^{2})^{5} \right] \Big|_{0}^{1} - \int_{0}^{1} \left[\frac{d}{dx} (1 - x^{2})^{5} \right] \cdot 12x^{2} dx$$

$$= -12x^{2} (1 - x^{2})^{5} \Big|_{0}^{1} + \int_{0}^{1} (1 - x^{2})^{5} \cdot 24x dx$$

$$= -12 \int_{0}^{1} (1 - x^{2})^{5} \cdot (-2x) dx$$

$$= -12 \left[\frac{(1 - x^{2})^{6}}{6} \right]_{0}^{1} = -12 \left[0 - \frac{1}{6} \right] = 2$$

Q. 4. Let $f: \mathbb{R} \to \mathbb{R}$ be a function defined by $f(x) = \begin{cases} [x], & x \leq 2 \\ [0, & x > 2 \end{cases}$ where [x] is the greatest

integer less than or equal to x, if
$$I = \int_{-1}^{2} \frac{xf(x^2)}{2 + f(x+1)} dx$$
, then the value of (4I – 1) is

(JEE Adv. 2015)

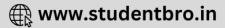
Ans. 0

Solution.

$$I = \int_{-1}^{2} \frac{xf(x^2)}{2 + f(x+1)} dx$$

-1 < x < 2 \Rightarrow 0 < x² < 4
Also 0 < x² < 1 \Rightarrow f(x²) = [x²] = 0
1 < x² < 2 \Rightarrow f(x²) = [x2] = 1
2 < x² < 3 \Rightarrow f(x²) = 0 (using definition of f)
3 < x² < 4 \Rightarrow f(x²) = 0 (using definition of f)
Also 1 ≤ x² < 2 \Rightarrow 1 ≤ x < $\sqrt{2}$
 \Rightarrow 2 ≤ x + 1 < $\sqrt{2}$ + 1
 \Rightarrow f(x+1)=0





$$\therefore I = \int_{1}^{\sqrt{2}} \frac{x \times 1}{2 + 0} dx = \left[\frac{x^2}{4}\right]_{1}^{\sqrt{2}} = \frac{2}{4} - \frac{1}{4} = \frac{1}{4}$$

$$\Rightarrow 4I = 1 \text{ or } 4I - 1 = 0$$

$$P(x) = \int_{x}^{x^2 + \frac{\pi}{6}} 2\cos^2 t(dt) \text{ for all } x \in \mathbb{R} \text{ and } f: \begin{bmatrix} 0, \frac{1}{2} \end{bmatrix} \rightarrow \begin{bmatrix} 0, \infty \end{pmatrix} \text{ be}$$

a continuous
function. F or $a \in \begin{bmatrix} 0, \frac{1}{2} \end{bmatrix}$, if $F'(a) + 2$ is the area of the region bounded by $x = 0, y = 0$,
 $y = f(x)$ and $x = a$, then $f(0)$ is (JEE Adv. 2015)
Ans. 3

Solution.

$$F(x) = \int_{x}^{x^{2} + \pi/6} 2\cos^{2} t \, dt$$

$$F'(\alpha) = 2\cos^{2}\left(\alpha^{2} + \frac{\pi}{6}\right) \cdot 2\alpha - 2\cos^{2}\alpha$$

$$F'(\alpha) + 2 = \int_{0}^{\alpha} f(x) dx$$

$$\Rightarrow F''(\alpha) = f(\alpha)$$

$$\therefore \quad f(\alpha) = 4\alpha \cdot 2\cos\left(\alpha^{2} + \frac{\pi}{6}\right) \cdot \left[-\sin\left(\alpha^{2} + \frac{\pi}{6}\right)\right] \cdot 2\alpha$$

$$+ 4\cos^{2}\left(\alpha^{2} + \frac{\pi}{6}\right) - 4\cos\alpha (-\sin\alpha)$$

$$\therefore \quad f(0) = 4\cos^{2}\frac{\pi}{6} = 4 \times \frac{3}{4} = 3$$

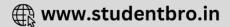
$$x_{0} = \frac{1}{6}\left(2x + 3\tan^{-1}x\right) \cdot \left(12 + 9x^{2}\right)$$

If $\alpha = \int_{0}^{1} (e^{9x+3\tan^{-1}x}) \left(\frac{12+9x^2}{1+x^2}\right) dx$ Q. 6. Where $\tan^{-1}x$ takes only principal values, then the

value of $\left(\log_{e}|1+\alpha|-\frac{3\pi}{4}\right)$ is (JEE Adv. 2015)

Ans. 9





Solution.

$$\alpha = \int_{0}^{1} e^{(9x+3\tan^{-1}x)} \left(\frac{12+9x^{2}}{1+x^{2}}\right) dx$$

Let $9x + 3\tan^{-1}x = t \Rightarrow \frac{12+9x^{2}}{1+x^{2}} dx = dt$
 $\therefore \quad \alpha = \int_{0}^{9+\frac{3\pi}{4}} e^{t} dt = e^{9+\frac{3\pi}{4}} - 1$
 $\therefore \quad \log_{e} \left|1+e^{9+\frac{3\pi}{4}}-1\right| - \frac{3\pi}{4} = 9$

Q. 7. Let $f: \mathbb{R} \to \mathbb{R}$ be a continuous odd function, which vanishes exactly at one

point and f (1) = 1/2. Suppose that
$$F(x) = \int_{-1}^{x} f(t)dt$$
 for all $x \in [-1, 2]$

$$\int_{-1}^{x} t |f(f(t))| dt \text{ for all } x \in [-1, 2]. \text{ If } \lim_{x \to 1} \frac{F(x)}{G(x)} = \frac{1}{14}, \text{ then the value of } \frac{f\left(\frac{1}{2}\right)}{(\text{JEE Adv. 2015})}$$

Ans. 7

Solution.

$$\lim_{x \to 1} \frac{F(x)}{G(x)} = \frac{1}{14} \Longrightarrow \lim_{x \to 1} \frac{\int_{-1}^{x} f(t)dt}{\int_{-1}^{x} t |f(f(t))| dt}$$
$$\int_{-1}^{1} f(t)dt = 0 \text{ and } \int_{-1}^{1} t |f(f(t))| dt = 0$$

f(t) being odd function

: Using L Hospital's rule, we get





$$\lim_{x \to 1} \frac{f(x)}{x | f(f(x)) |} = \frac{1}{14}$$

$$\Rightarrow \quad \frac{f(1)}{| f(f(1)) |} = \frac{1}{14} \Rightarrow \frac{1/2}{\left| f\left(\frac{1}{2}\right) \right|} = \frac{1}{14}$$

$$\Rightarrow \quad \left| f\left(\frac{1}{2}\right) \right| = 7 \Rightarrow f\left(\frac{1}{2}\right) = 7$$

Q. 8. The total number of distinct $x \in [0, 1]$ for

which $\int_{0}^{x} \frac{t^2}{1+t^4} dt = 2x - 1$ is (JEE Adv. 2016)

Ans. 1

Solution.

Let
$$f(x) = \int_0^x \frac{t^2}{1+t^4} dt - 2x + 1$$

 $\Rightarrow f'(x) = \frac{x^2}{1+x^4} - 2 < 0 \ \forall \ x \in [0,1]$

 \therefore f is decreasing on [0, 1]

Also f (0) = 1 and f(1) = $\int_0^1 \frac{t^2}{1+t^4} dt - 1$ For $0 \le t \le 1 \Rightarrow 0 \le \frac{t^2}{1+t^4} < \frac{1}{2}$

$$\therefore \int_0^1 \frac{t^2}{1+t^4} dt < \frac{1}{2}$$

$$\Rightarrow f(1) < 0$$

- \therefore f(x) crosses x-axis exactly once in [0, 1]
- \therefore f(x) = 0 has exactly one root in [0, 1]



